

Western Contra Costa Transit Authority

NOTICE OF MEETING

A Regular Meeting of the WCCTA Board of Directors will be held:

DATE:	Aug 10, 2023 (Thursday)
TIME:	<u>6:30 PM</u>
PLACE:	Pinole City Chambers,
	2131 Pear Street, Pinole CA

Attend in Person in Pinole Council Chambers or via Zoom ID: 862 0063 0753 https://us02web.zoom.us/j/86200630753 Zoom Phone Number: 1-669-900-6833 Meeting Number - 862 0063 0753

Americans With Disabilities Act: In compliance with the Americans with Disabilities Act of 1990, if you need special assistance to participate in a WCCTA Board Meeting or you need a copy of the agenda or the agenda packet in an appropriate alternative format, please contact the WestCAT Administrative Office at (510) 724-3331. Notification at least 48 hours before the meeting or time when services are needed will assist the Authority staff in assuring that reasonable arrangements can be made to provide accessibility to the meeting or service.

<u>AGENDA</u>

A. CALL TO ORDER, ROLL CALL, PLEDGE OF ALLEGIANCE

B. APPROVAL OF AGENDA

C. PUBLIC COMMUNICATIONS

This is the time for members of the public to bring up with the Board of Directors matters of general interest that are not on the agenda. In accordance with the provisions of the Brown Act, the Board will automatically refer to staff any matters that are brought before them at this time, and the matter may be placed on a future agenda. The time limit is 3 minutes and is subject to modification by the Chair.

1.0 CONSENT CALENDAR

If a Board member would like to discuss any item listed, it may be pulled from the Consent Calendar: **Recommend Approval of all Items on the Consent Agenda as follows:**

- 1.1 Approval of Minutes of Regular Board Meeting of July 13, 2023. [Action Requested: Approval of Minutes] *
- 1.2 Approval of 4th Quarter Expenditure (April-June 2023). **[Action Requested:** Approval of Expenditures] *
- 1.3 Receive Contractors Monthly Management Report, April, and May 2023. [Action Requested: Receive and File] *

1.4 WestCAT Marketing Update [Action Requested: Information Only] *

2.0 ITEMS FOR BOARD ACTION / DISCUSSION

- 2.1 Clipper Start Pilot Extension and Adjustment of Fare Discount from 20% to 50% [Action Requested: Approve Change to Clipper START discount from 20% to 50%] *
- 2.2 Discussion Around WCCTA Funding and Upcoming Schedule Changes [Action Requested: Information Only]. *
- 2.3 Discussion of MV Driver and Mechanic Union Contact Negotiations [Action Requested: Discussion and Direction to Staff] *

3.0 COMMITTEE REPORTS

- 3.1 General Manager's Report [No Action: Information Only]
- 3.2 WCCTAC Representative Report [No Action: Information Only]

4.0 CORRESPONDENCE

5.0 BOARD COMMUNICATION / ITEMS FOR FUTURE BOARD MEETINGS

6.0 ADJOURNMENT

* Enclosures

Documents provided to a majority of the Board of Directors after distribution of the packet, regarding any item on this agenda, will be made available for public inspection at the Administration Counter at WCCTA located at 601 Walter Avenue, during normal business hours (Pursuant to SB 343 or California Government Code Section 54957.5 -effective July 1, 2008). This information will also be uploaded and posted to the website before the meeting and made available at this link <u>WestCAT Board of Directors</u>. The posting of SB 343 information on this website is in addition to the posting of the information at the legally required locations specified above.

Next Board Meeting Thursday, Sep 14, 2023

WCCTA Board meetings are prerecorded and posted for public viewing on the Authority's website at this link: <u>WestCAT Board of Directors</u>.



Agenda Item 1.1

WESTERN CONTRA COSTA TRANSIT AUTHORITY BOARD OF DIRECTORS

REGULAR MEETING MINUTES

The Board of Directors Meeting was held in person.

A. CALL TO ORDER, ROLL CALL, & PLEDGE OF ALLEGIANCE

Chair Bailey called the meeting to order at 6:31 PM and led the Pledge of Allegiance.

DIRECTORS PRESENT

Chair Dion Bailey, Tom Hansen, Cameron Sasai, Chris Kelley

STAFF PRESENT

Rob Thompson, General Manager, Rob Petty, General Services Manager, Mica McFadden, Executive Assistant-Clerk of the Board, Mike Furnary, Grants and Compliance Manager, Debora Harris, Finance Manager, Yvonne Morrow, Chief Financial Officer

B. APPROVAL OF AGENDA

Following an inquiry to the Board, the Board reported there were no conflicts with any items on the agenda.

MOTION: A motion was made by Alternate Director Kelley, seconded by Director Hansen to Approve the Agenda. The motion was carried by the following vote:

Ayes: 4- (Bailey, Kelley, Hansen, Sasai)

C. PUBLIC COMMUNICATIONS

NONE.

1) CONSENT CALENDAR

Following an inquiry to the Board, the Board reported there were no conflicts with any of the items on the Consent Calendar.

MOTION: A motion was made by Director Sasai, seconded by Alternate Director Kelley to Approve the Consent Calendar. The motion was carried by the following vote:

Ayes: 4- (Bailey, Kelley, Hansen, Sasai)

2) ITEMS FOR BOARD ACTION I DISCUSSION

2.1 Election of WCCTA Board Officers for FY23-24. [Action Requested: Nomination and Election of Board Chair and Vice Chair for FY23-24]

Chair Bailey introduced the item, GM Thompson outlined the election process, and handed the item back to the Board for nominations. Alternate Director Kelley nominated Vice Chair Toms to become Chair and Director Hansen to become Vice Chair.

MOTION: A motion was made by Alternate Director Kelley, seconded by Director Sasai to Appoint Director Toms as Chair and Director Hansen as Vice Chair for FY23-24. The motion was carried by the following vote:

Ayes: 4– (Bailey, Kelley, Hansen, Sasai)

At this time, outgoing Chair Bailey handed over the gavel to the newly appointed Vice Chair Hansen to conduct the rest of the meeting.

2.2 Authorization for General Manager to Procure (10) Replacement Paratransit Vehicles through the CalACT/MBTA Procurement Cooperative at a cost not to exceed \$245,000 per vehicle. [Action Requested: Authorize General Manager to Utilize the CalACT/MBTA Procurement Cooperative and to Execute a Contract for the Purchase of 10 Replacement Paratransit Vehicles at a Cost Not to Exceed \$2,450,000. Purchase to be Fully Funded by Federal 5307, SGR, AB664, and TDA funds]

Vice Chair Hansen introduced the item. GM Thompson gave a staff report and explained that these replacements had been discussed at a previous Board Meeting when the Board had approved the Zero Emission Roll Out Plan. GM Thompson explained the process staff went through analyzing the available options and outlined the procurement process. He went on to explain the available funding and the amount of local match that would be required.

Alternate Director Kelley asked a question about the ramp operations, and GSM Petty responded. Director Sasai asked questions regarding the life cycle and liquidation process of the vehicles. GM Thompson explained the process for disposal of vehicles purchased with federal funds, and that the vehicles have a 7-year useful life.

MOTION: A motion was made by Alternate Director Kelley, seconded by Director Bailey to Authorize the General Manager to Utilize the CalACT/MBTA Procurement Cooperative and to Execute a Contract for the Purchase of 10 Replacement Paratransit Vehicles at a Cost Not to Exceed \$2,450,000. The motion was carried by the following vote:

Ayes: 4- (Bailey, Kelley, Hansen, Sasai)

2.3 Authorization for General Manager to Procure (2) Replacement Paratransit Vans through the CalACT/MBTA Procurement Cooperative at a cost not to exceed \$78,000 per vehicle. [Action Requested: Authorize General Manager to Utilize the CalACT/MBTA Procurement Cooperative and to Execute a contract for the Purchase of 2 Replacement Paratransit Vehicles at a cost Not to Exceed \$156,000]

Vice Chair Hansen introduced the item. GM Thompson explained that this item is related to the previous item and went on to explain the use and value of the type of vehicle under consideration under this item.

Alternate Director Kelley asked a question about wheelchair specifications, and GSM Petty responded.

MOTION: A motion was made by Director Sasai, seconded by Director Bailey to Authorize the General Manager to Utilize the CalACT/MBTA Procurement Cooperative and to Execute a contract for the Purchase of 2 Replacement Paratransit Vehicles at a cost Not to Exceed \$156,000. The motion was carried by the following vote:

Ayes: 4- (Bailey, Kelley, Hansen, Sasai)

2.4 Consideration and Adoption of Resolution 2023-07 Authorizing the Adoption of the 2021 Metropolitan Transportation Commission Multi-Jurisdictional Hazard Mitigation Plan. [Action Requested: Formal Adoption of Resolution 2023-07]

Vice Chair Hansen introduced the item. GM Thompson outlined the process undertaken by the Operators, MTC, and a consultant to put together this document. He went on to outline and highlight areas that had been identified as areas of concern within individual operators' service areas. He explained that by adopting this plan WCCTA would be eligible to apply for and receive FEMA grants and other related funding.

Alternate Director Kelley asked a clarifying question about the available FEMA grants that would be available. GM Thompson went into more detail on how WCCTA may be eligible. Director Bailey asked a question about how coordination and partnerships with local Cities and the County would apply in this case. GM Thompson stated that staff were trying to reconnect and reestablish some of these connections with other agencies.

MOTION: A motion was made by Alternate Director Kelley, seconded by Director Sasai to Authorize the Formal Adoption of Resolution 2023-07. The motion was carried by the following vote:

Ayes: 4- (Bailey, Kelley, Hansen, Sasai)

3) COMMITTEE REPORTS

3.1 General Manager's Report. No Action: Information Only.

GM Thompson provided an update that Real Time departure information would be available via our website in the coming days, highlighting that the information has been available via 511, but will now be available on our website. He also mentioned that Board Members could ask for any future agenda items to be added to the Agenda under Agenda Item 6.

GM Thompson replied to a question Director Bailey asked regarding ridership on the JX route since its reinstatement.

3.2 WCCTAC Representative Report. No Action: Information Only.

Director Hansen provided updates on the Caltrans project that would cause full freeway closure on I-80 over a number of upcoming weekends, and the work being conducted on the Wildcat Trail in Richmond.

BOARD COMMUNICATION

Alternate Director Kelley asked GM Thompson if Real Time departure information would also be available on a smartphone. GM Thompson confirmed that it is.

Alternate Director Kelley also provided an update on the work being done on the medians along I-80

4) CORRESPONDENCE

NONE.

5) ADJOURNMENT

Vice Chair Hansen adjourned the meeting at 7:00 pm. The next meeting is scheduled for August 10, 2023.

Vice Chair Hansen

Date

Robert Thompson, Secretary

Date

AGENDA ITEM 1.2

WCCTA - WestCAT Purchase Journal

Date	Account ID Account Description	Invoice/CM #	Line Description	Debit Amount	Credit Amount	
4/25/23	50300-43	25	IT work (4/18 - 4/22/23)	1,050.00		
	O/S Service, Non-Veh, Compu 20100 Accounts Payable		Alexander L Petty		1,050.00	
5/2/23	50300-42 Outside Service, Non-Veh Mai	26	IT work (5/2 - 5/6/23)	1,000.00		
	Outside Service, Non-Veh Mai 20100 Accounts Payable		Alexander L Petty		1,000.00	
5/9/23	50300-42 Outside Service, Non-Veh Mei	27	IT & facility work (5/9 - 5/13/23)	1,000.00		
	20100 Accounts Payable		Alexander L Petty		1,000.00	
5/1/23	50499-41 Other Mat & Supplies Veh Ma	1X16-NPQN-NLDK	Vehicle maintenance tools	788.74		
	50499-42		Facilities supplies	756.91		
	Accounts Payable//9/2350300-42 Outside Service, Non-Veh Mi 20100 Accounts Payable//1/2350499-41 Other Mat & Supplies, Veh M 50499-42 Other Mat&Suppl, Non-Veh 50499-43 Other Mat&Supplies, Admin 50903-60 Fees, Admin 20100 Accounts Payable//5/2350300-10 Outside Services, Operations 50300-60 Outside Services, Admin 20100 Accounts Payable//11/2310204 A/R Accrual - MV Liability I 20100 Accounts Payable//20/2350499-42 Other Mat&Suppl, Non-Veh 20100 Accounts Payable//21/2350499-41 Other Mat & Supplies, Veh M 20100 Accounts Payable//21/2350499-41 Other Mat & Supplies, Veh M 		Computer supplies	3,452.58		
			Office Supplies	39.99		
	50903-60		Taxes	491.22		
	20100 Accounts Payable		Amazon Capital Services, Inc.		5,529.44	
5/5/23	Outside Services, Operations 50300-60 Outside Services, Admin	20583320	Security monitoring (6/1 - 8/31/23)	89.36		
			Security monitoring (6/1 - 8/31/23)	44.68		
	20100		Bay Alarm Company		134.04	
5/11/23		14-2023-Apr	Apr ins & admin fee	473.64		
	20100		CalTIP		473.64	
4/20/23		7991561	Janitorial supplies	917.71		
	20100		Brady Industries		917.71	
4/27/23		137368	Vehicle parts	2,066.68		
	20100		Chuck's Brake & Wheel		2,066.68	
5/10/23		1515	Degreaser for mechanics	1,150.04		
	20100		Cinchem LLC		1,150.04	
5/15/23		1517	Cleaning supplies	1,175.48		
	20100 Accounts Payable		Cinchem LLC		1,175.48	
4/27/23	50499-41 Other Met & Supplier Veh Me	4153849877	April uniform	619.46		
	Other Mat & Supplies,Veh Ma 20100 Accounts Payable		Cintas Corporation		619.46	
5/4/23	50499-41 Other Mat & Supplies Veh Ma	4154547446	May uniform	619.46		
	Other Mat & Supplies,Veh Ma 20100 Accounts Payable		Cintas Corporation		619.46	
5/11/23	50499-41	4155243544	May uniform	606.34		

Purchase Journal For the Period From Jul 1, 2022 to Jun 30, 2023

Date	Account ID Account Description	Invoice/CM #	Line Description	Debit Amount	Credit Amount	
	Other Mat & Supplies, Veh Ma 20100 Accounts Payable		Cintas Corporation		606.34	
5/1/23		001000717706	May fiber network (5/1 - 5/31/23)	1,066.67		
	Telephone, Operations 50501-60		May fiber network (5/1 - 5/31/23)	533.33		
	Telephone, Admin 20100 Accounts Payable		Comcast Business		1,600.00	
5/1/23	23 50215-60 Fringe Benefits, Admin 20200 Accrued Payroll Liabilities	12671	May LTD	717.29		
			May Supplemental ins.	197.60		
	20100 Accounts Payable		BCC		914.89	
4/26/23	6/23 50499-41 Other Mat & Supplies,Veh Ma	58641	Vehicle parts	2,162.08		
	20100 Accounts Payable		Diesel Marine Electric		2,162.08	
5/1/23	50499-41	58645	Vehicle parts	3,067.51		
	Other Mat & Supplies,Veh Ma 20100 Accounts Payable		Diesel Marine Electric		3,067.51	
5/1/23	Utilities, Operations 50500-60	52926 4/2023	Water service (2/24 - 4/26/23)	263.79		
			Water service (2/24 - 4/26/23)	131.89		
	Utilities, Admin 20100 Accounts Payable		East Bay Municipal Utility District		395.68	
5/2/23	50500-60 Utilities, Admin	529339 4/2023	Water service (2/24 - 4/26/23)	323.43		
	50500-10 Utilities, Operations	500-10	Water service (2/24 - 4/26/23)	646.87		
	20100 Accounts Payable		East Bay Municipal Utility District		970.30	
5/1/23	50401-10	23-814392	DEF	950.72		
	Fuel & Lubricants 20100 Accounts Payable		Flyers Energy, LLC (RCP)		950.72	
5/9/23	50401-10	23-820825	Anti-freeze	337.59		
	Fuel & Lubricants 20100 Accounts Payable		Flyers Energy, LLC (RCP)		337.59	
5/9/23	50401-10	23-820826	DEF	950.72		
	Fuel & Lubricants 20100 Accounts Payable		Flyers Energy, LLC (RCP)		950.72	
5/2/23	50300-42 Outside Semvice, Non-Vah Mai	INV0194	Apr cleaning services	2,301.00		
	Outside Service, Non-Veh Mai 20100 Accounts Payable		GCI JANITORIAL SERVICES		2,301.00	
5/1/23	10400 Prepaid Expenses	23-161	Annual subscription (7/1/23 - 6/30/24)	5,388.00		
	20100 Accounts Payable		GoGovApps		5,388.00	
5/10/23	50300-60 Outrido Samisos Admin	1347772	April legal services	5,022.75		
	Outside Services, Admin 20100 Accounts Payable		Hanson Bridgett LPP		5,022.75	

Purchase Journal For the Period From Jul 1, 2022 to Jun 30, 2023

Date	Account ID Account Description	Invoice/CM #	Line Description	Debit Amount	Credit Amount	
6/1/23	50215-60	332247	Jun dental ins	619.00		
	Fringe Benefits, Admin 50215-43 Fringe Benefits, Non-Veh, Co 20100 Accounts Payable		Jun dental ins	54.52		
			Health Care Dental		673.52	
4/27/23	50499-41 Other Mat & Supplies Veh Ma	349964FOW	Vehicle parts	125.73		
	Other Mat & Supplies, Veh Ma 20100 Accounts Payable		Hilltop Ford		125.73	
5/10/23	50499-41 Other Mat & Supplies,Veh Ma	350393FOW	Vehicle parts	331.39		
	20100 Accounts Payable		Hilltop Ford		331.39	
5/3/23	50402-10 Tires & Tubes	157427	May tires	3,497.64		
Tires & Tubes 20100 Accounts Payable		J & O's Commercial Tire Center		3,497.64		
6/1/23 50215-43 Fringe Benefits, Non-Veh, Co.	6/2023	Jun medical ins	1,253.27			
	Fringe Benefits, Non-Veh, Co 50215-60		Jun medical ins	9,236.61		
Fringe Benefits, Admin 20100 Accounts Payable		Kaiser Foundation Health Plan, Inc.		10,489.88		
5/5/23		101025765	Vehicle parts	392.97		
	Other Mat & Supplies,Veh Ma 20100 Accounts Payable		Kimball Midwest		392.97	
5/1/23	50110-60 ADA, Sec 15 Data, SRTP, Ad 20100 Accounts Payable	015760	Job classification, planning & development Koff & Associates	4,987.50	4,987.50	
4/29/23	50499-41	435907	Vehicle parts	9,777.36		
	Other Mat & Supplies,Veh Ma 20100 Accounts Payable		Lim Automotive Supply Inc.		9,777.36	
4/30/23	50600-10	4/2023	Apr liability ins	15,537.43		
	Insurance, Operations 50800-41		Apr maintenance	87,856.00		
	Purchased Transp, Veh Maint 50800-10		Less: Credit for Road Supervisors		12,230.25	
	Purchased Transportation, Ope 50800-10		Apr service	581,967.76		
	Purchased Transportation, Ope 50800-10		Less: Apr estimate		651,936.00	
	Purchased Transportation, Ope 20100 Accounts Payable		MV Transportation		21,194.94	
5/2/23	50800-10 Burghaged Transportation One	123498	Estimated May service	683,952.00		
	Purchased Transportation, Ope 20100 Accounts Payable		MV Transportation		683,952.00	
4/25/23	50499-41 Other Met & Supplies Veh Me	11896409	Vehicle parts (unit 165)	73.75		
	Other Mat & Supplies,Veh Ma 20100 Accounts Payable		Pape Kenworth		73.75	
5/8/23	50499-41 Other Mat & Supplies,Veh Ma	11912385	Vehicle parts (unit 410)	2,763.49		
	20100		Pape Kenworth		2,763.49	

Purchase Journal For the Period From Jul 1, 2022 to Jun 30, 2023

Date	Account ID Account Description	Invoice/CM #	Line Description	Debit Amount	Credit Amount	
	Accounts Payable					
5/6/23	51200-60	79782568	May copier	320.77		
Rentals & Leases, Admin 50903-60		May copier	15.04			
	Fees, Admin 20100 Accounts Payable		Pacific Office Automation/Lease		335.81	
5/1/23	50300-42 Outside Service, Non-Veh Mai	62682	May landscaping	591.34		
	20100 Accounts Payable		Pacific Site Management		591.34	
/30/23	50501-10	INV-20460-42023	Apr phone svc	743.97		
	Telephone, Operations 50501-60		Apr phone svc	371.98		
	Telephone, Admin 20100 Accounts Payable		STREAMS		1,115.95	
/30/23	50500-10	0851-154806170	Apr garbage	588.48		
	Utilities, Operations 50500-60		Apr garbage	294.24		
	Utilities, Admin 20100 Accounts Payable		Republic Services #851		882.72	
3/29/23	11105 Oper, Maint & Admin Facility 20100 Accounts Payable	13	Final payment Bus wash project - (TDA) Saboo Inc.	86,362.03	86,362.03	
5/12/23	2/23 50300-42 Outside Service, Non-Veh Mai 20100 Accounts Payable	6258	Cleaned drive belt	3,188.11		
			Superior Undergroud Tank Serv.		3,188.11	
4/21/23	50300-10	4/2023	Apr DAR, Tablets & Phones	2,410.42		
	Outside Services, Operations 20100 Accounts Payable		T-MOBILE		2,410.42	
5/1/23	50300-42	32635	Fuel filtration	2,465.00		
	Outside Service, Non-Veh Mai 20100 Accounts Payable		Tank Specialist of California		2,465.00	
2/28/23	50300-10	INV000001230	RTA project (Tasks 593-2)	1,200.00		
	Outside Services, Operations 20100 Accounts Payable		TransTrack Systems, Inc.		1,200.00	
8/31/23	50300-10 Outside Services, Operations	INV000001266	Mar maintenance & support	4,137.50		
	20100 Accounts Payable		TransTrack Systems, Inc.		4,137.50	
/22/23	50903-60 Fees, Admin	0000V446E9163	Late fee	5.62		
	20100 Accounts Payable		UPS		5.62	
/28/23	50499-42 Other Mat&Suppl, Non-Veh	200670	Balcrank oil pump for facility	934.96		
	20100 Accounts Payable		Walkers Hydraulics, Inc.		934.96	
/2/23	50401-10 Fuel & Lubricante	838633	Diesel	29,933.62		
Fuel & Lubricants 20100		Western States Oil CO.		29,933.62		

Purchase Journal

For the Period From Jul 1, 2022 to Jun 30, 2023 Filter Criteria includes: 1) Unposted Transactions only; 2) Includes Drop Shipments. Report order is by Vendor ID. Report is printed in Detail Format.

Date	Account ID Account Description	Invoice/CM #	Line Description	Debit Amount	Credit Amount	
	Accounts Payable					
5/11/23	50401-10 Fuel & Lubricants	838962	Diesel	30,252.95		
	20100 Accounts Payable		Western States Oil CO.		30,252.95	
4/25/23	50401-10 Fuel & Lubricants	838441	Diesel & Gas	30,446.00		
	20100 Accounts Payable		Western Exterminator Co.		30,446.00	
5/4/23	50300-10 Outride Semilars, Operations	44899480	May pest control	120.87		
	Outside Services, Operations 50300-60		May pest control	60.43		
	Outside Services, Admin 20100 Accounts Payable		Western Exterminator Co.		181.30	
				1,637,273.28	1,637,273.28	
				:		

AGENDA ITEM 1.2 cont.

WCCTA - WestCAT Purchase Journal

For the Period From Jul 1, 2022 to Jun 30, 2023

Date	Account ID Account Description	Invoice/CM #	Line Description	Debit Amount	Credit Amount	
4/22/23	50300-42 Outside Service, Non-Veh Mei	54195	April inspection	110.00		
	Outside Service, Non-Veh Mai 20100 Accounts Payable		Afforda-Test		110.00	
5/15/23	5/15/23 50300-43 O/S Service, Non-Veh, Compu	28	IT work (5/15 - 5/20/23)	1,200.00		
20100 Accounts Payable		Alexander L Petty		1,200.00		
5/23/23	50300-43 O/S Service, Non-Veh, Compu	29	IT work (5/23 - 5/27/23)	1,100.00		
	20100 Accounts Payable		Alexander L Petty		1,100.00	
5/30/23	50300-43 O/S Service, Non-Veh, Compu	30	IT work (5/30 - 6/2/2023)	1,000.00		
	20100 Accounts Payable		Alexander L Petty		1,000.00	
6/6/23	50300-43 O/S Service, Non-Veh, Compu	31	IT work (6/6 - 6/9/2023)	1,000.00		
	20100 Accounts Payable		Alexander L Petty		1,000.00	
6/1/23	50499-41 Other Mat & Supplies,Veh Ma	1JJH-X4RD-6XM3	Vehicle maintenance/supplies	589.84		
	50499-42 Other Mat&Suppl, Non-Veh		Facilities maintenance	702.25		
	50499-60 Other Mat & Supplies, Admin		Materials and supplies (Admin)	506.84		
	50499-43 OtherMat&Sup-Non-Veh, Co		Computer supplies (Rob Petty)	330.51		
	50908-10 Marketing & Advertising, Ope		Marketing supplies	217.98		
	50903-60 Fees, Admin		Taxes	222.88		
	20100 Accounts Payable		Amazon Capital Services, Inc.		2,570.30	
5/13/23	50501-10 Telephone, Operations	000019958503	Apr & May phone service	104.82		
	50501-60		Apr & May phone service	52.41		
	Telephone, Admin 20100 Accounts Payable		AT&T		157.23	
5/4/23	50499-60 Other Mat & Supplies, Admin	Stmt 4/5/ - 5/4/23	Staples (Office supplies)	183.60		
	50300-43 O/S Service, Non-Veh, Compu		Amazon*Digital (recurring mthly software)	2.99		
	11105 Oper, Maint & Admin Facility		The Home Depot (Bus wash supplies) - TDA	311.81		
	50999-60 Miscellaneous Exp, Admin		The Home Depot (Miscellaneous exp)	5.96		
	50499-42 Other Mat&Suppl, Non-Veh		The Home Depot (Building maintenance)	86.80		
	50499-42 Other Mat&Suppl, Non-Veh		The Home Depot (Building maintenance)	59.08		
	50902-60 Travel Expense, Admin		Everline Resort (CALACT 2023 Spring conference -food/beverage).	22.46		
	50902-60 Travel Expense, Admin		Everline Resort (CALACT 2023 Spring conference -food/beverage).	67.42		
	50902-60 Travel Expense, Admin		Everline Resort (CALACT 2023 conference - food/beverage).	21.51		
	50902-60 Travel Expense, Admin		Travel Traders (CALACT 2023 Spring conference-food beverage).	35.73		
	50902-60 Travel Expense, Admin		Everline Resort (CALACT 2023 Spring conference - food beverage).	64.18		
	50300-43 O/S Service, Non-Veh, Compu		Dropbox (recurring monthly billing for 8 licenses)	240.00		

Purchase Journal For the Period From Jul 1, 2022 to Jun 30, 2023

Date	Account ID Account Description	Invoice/CM #	Line Description	Debit Amount	Credit Amount	
	50902-60 Travel Expense, Admin		Cofee And (CALACT 2023 Spring conference - food/beverage)	26.60		
	50902-60 Travel Expense, Admin		Hyatt Everline Resort (CALACT 2023 Spring conference) -Room & Board.	1,291.84		
	50499-43 OtherMat&Sup-Non-Veh, Co		Best Buy (Key board mouse for Rob Petty office)	428.00		
	50300-43 O/S Service, Non-Veh, Compu		Zoom (recurring monthly billing)	14.68		
	50903-60 Fees, Admin		Wamart.com (Delivery tip)	4.00		
	50499-41 Other Mat & Supplies,Veh Ma		Walmart.com (vehicle parts)	814.30		
	50300-43 O/S Service, Non-Veh, Compu		Microsoft (Office 365 Business premium mthly/fee for additional support)	5.00		
	50499-42		Walmart.com (Building	1,163.31		
	Other Mat&Suppl, Non-Veh 50401-10		maintenance) Oliver's Hardware (Fuel for forklift)	31.95		
	Fuel & Lubricants 50300-43		BLN*RESTOROLIMITED	41.95		
	O/S Service, Non-Veh, Compu 50908-10		(Annual software renewal) Twilio Inc. (Emergency messaging	300.00		
	Marketing & Advertising, Ope 50902-60		ridership) Urban Roots (CALTIP conference -	22.53		
	Travel Expense, Admin 50902-60		food/beverage) HYATT Regency Inc. (CALTIP	267.85		
	Travel Expense, Admin 50410-10		Conference-room & board) Stamps.com (Recurring monthly	16.66		
	Postage, Operations 50410-60		service charge) Stamps.com (recurring monthly	8.33		
	Postage, Admin 50410-10		chrg) tamps.com (April postage)	66.67		
	Postage, Operations 50410-60		Stamps.com (April postage)	33.33		
	Postage, Admin 50901-60		Amazon (Prime Membership	547.65		
	Dues & Subscriptions, Admin 20100 Accounts Payable		renewal) Bank of America Business Card		6,186.19	
6/7/23	10204 A/R Accrual - MV Liability In	14-2023-May	May ins & admin fee	1,068.81		
	20100 Accounts Payable		CalTIP		1,068.81	
4/20/23	50499-42 Other Mat&Suppl, Non-Veh	799156 (A)	Bal due on inv# 7991561	8.00		
	20100 Accounts Payable		Brady Industries		8.00	
6/6/23	50499-42 Other Met & Suppl. Non-Vah	8091164	Janitorial supplies	2,103.72		
	Other Mat&Suppl, Non-Veh 20100 Accounts Payable		Brady Industries		2,103.72	
3/30/23	50499-41	137599	Vehicle parts	7,546.21		
	Other Mat & Supplies,Veh Ma 20100 Accounts Payable		Chuck's Brake & Wheel		7,546.21	
5/18/23	50499-41	4155952807	May uniform	621.81		
	Other Mat & Supplies,Veh Ma 20100 Accounts Payable		Cintas Corporation		621.81	
5/25/23	50499-41	4156643529	May uniform	621.81		
	Other Mat & Supplies, Veh Ma 20100 Accounts Payable		Cintas Corporation		621.81	

Purchase Journal For the Period From Jul 1, 2022 to Jun 30, 2023

Date	Account ID Account Description	Invoice/CM #	Line Description	Debit Amount	Credit Amount	
6/1/23	50499-41 Other Mat & Supplies, Veh Ma	4157297909	June uniform	777.71		
	20100 Accounts Payable		Cintas Corporation		777.71	
6/8/23	5/8/23 50499-41 Other Mat & Supplies, Veh Ma 20100 Accounts Payable	4158065541	June uniform	620.71		
			Cintas Corporation		620.71	
6/1/23	50501-10 Telephone, Operations	001000750207	June fiber network (6/1 - 6/30/23)	1,066.67		
	Telephone, Operations 50501-60 Telephone, Admin		June fiber network (6/1 - 6/30/23)	533.33		
	20100 Accounts Payable		Comcast Business		1,600.00	
5/17/23	50300-41 Outside Service, Vehicle Main	IN0283393	Annual Health permit (FY 23/24)	5,436.00		
	20100 Accounts Payable		Contra Costa Health Services		5,436.00	
6/6/23	50215-60 Fringe Benefits, Admin	12835	June LTD	717.89		
	20200 Accrued Payroll Liabilities		June Supplemental life ins.	197.00		
	20100 Accounts Payable		BCC		914.89	
5/17/23		23-827199	DEF & Mobil	3,606.74		
			Flyers Energy, LLC (RCP)		3,606.74	
5/22/23	50401-10 Fuel & Lubricants	23-830533	Anti-Freeze	374.25		
	20100 Accounts Payable		Flyers Energy, LLC (RCP)		374.25	
5/22/23	50401-10 Fuel & Lubricants	23-830534	DEF	950.72		
	20100 Accounts Payable		Flyers Energy, LLC (RCP)		950.72	
5/30/23	50401-10 Fuel & Lubricants	23-836077	Mobil	733.32		
	20100 Accounts Payable		Flyers Energy, LLC (RCP)		733.32	
6/6/23	50401-10 Fuel & Lubricants	23-841949	DEF	950.72		
	20100 Accounts Payable		Flyers Energy, LLC (RCP)		950.72	
5/30/23	50300-42 Outside Service, Non-Veh Mai	INV0199	May cleaning services	2,301.00		
	20100 Accounts Payable		GCI JANITORIAL SERVICES		2,301.00	
5/17/23	50402-10 Tires & Tubes	157785	May tires	6,567.07		
	20100 Accounts Payable		J & O's Commercial Tire Center		6,567.07	
5/31/23	50402-10 Tires & Tubes	158138	May tires	3,499.38		
	20100 Accounts Payable		J & O's Commercial Tire Center		3,499.38	
6/7/23	50402-10 Tires & Tubes	158250	June tires	376.47		

Purchase Journal For the Period From Jul 1, 2022 to Jun 30, 2023

Date	Account ID Account Description	Invoice/CM #	Line Description	Debit Amount	Credit Amount	
	20100 Accounts Payable		J & O's Commercial Tire Center		376.47	
6/30/23	10400	7/2023	Jul Medical insurance	10,489.88		
	Prepaid Expenses 20100 Accounts Payable		Kaiser Foundation Health Plan, Inc.		10,489.88	
5/30/23	50499-41 Other Mat & Supplies Veh Ma	101100684	Vehicle parts	355.32		
	Other Mat & Supplies, Veh Ma 20100 Accounts Payable		Kimball Midwest		355.32	
6/1/23	50110-60 ADA Sec 15 Data SRTP Ad	017647	Job classification, planning & development	5,337.50		
	20100 Accounts Payable		Koff & Associates		5,337.50	
5/18/23	 (1/23 50110-60 ADA, Sec 15 Data, SRTP, Ad 20100 Accounts Payable (18/23 50908-10 Marketing & Advertising, Op 20100 Accounts Payable (27/23 50499-41 Other Mat & Supplies, Veh M 20100 Accounts Payable (25/23 11105 Oper, Maint & Admin Facility 20100 Accounts Payable (31/23 50600-10 Insurance, Operations 50800-41 Purchased Transp, Veh Maint 50110-60 ADA, Sec 15 Data, SRTP, Ad 50800-10 Purchased Transportation, Op 50800-10 Purchased Transportation, Op 50800-10 Purchased Transportation, Op 20100 Accounts Payable (6/23 50800-10 Purchased Transportation, Op 	SIN11247996	Logo setup fee	31.83		
	20100		Land's End Business Outfitters		31.83	
5/27/23		437840	Vehicle parts	4,659.41		
20100		Lim Automotive Supply Inc.		4,659.41		
5/25/23		2667	Service call for bus wash (TDA)	1,010.00		
	20100		Makai Solutions		1,010.00	
5/31/23	5/31/23 50600-10	5/2023	May liability insurance	16,913.23		
	Insurance, Operations 50800-41 Purchased Transp, Veh Maint 50110-60 ADA, Sec 15 Data, SRTP, Ad 50800-10 Purchased Transportation, Ope 50800-10		May maintenance	87,856.00		
			Development of runcuts	15,000.00		
			Less: Credit for Road Supervisors		11,404.94	
			May service	615,037.77		
	50800-10		Less: May estimate		683,952.00	
	20100		MV Transportation		39,450.06	
6/6/23		124131	Estimated June service	697,593.60		
	Purchased Transportation, Ope 20100 Accounts Payable		MV Transportation		697,593.60	
5/19/23	50499-41	11939392	Vehicle parts (unit 161)	944.78		
	Other Mat & Supplies, Veh Ma 20100 Accounts Payable		Pape Kenworth		944.78	
5/22/23	50499-41 Other Mat & Supplies Veh Ma	11943919	Vehicle parts (unit 161)	622.91		
	Other Mat & Supplies, Veh Ma 20100 Accounts Payable		Pape Kenworth		622.91	
5/23/23	50499-41 Other Met & Surgling Meh Me	11947790	Vehicle parts (unit 203)	237.45		
	Other Mat & Supplies, Veh Ma 20100 Accounts Payable		Pape Kenworth		237.45	
6/5/23	50499-41 Other Mat & Surgling Mah Ma	11970356	Vehicle parts (unit 166)	8,704.32		
	Other Mat & Supplies, Veh Ma 20100		Pape Kenworth		8,704.32	

Purchase Journal For the Period From Jul 1, 2022 to Jun 30, 2023

Date	Account ID Account Description	Invoice/CM #	Line Description	Debit Amount	Credit Amount	
	Accounts Payable					
6/5/23	50499-41 Other Mat & Supplies,Veh Ma 20100 Accounts Payable	11970361	Vehicle parts (unit 165) Pape Kenworth	489.62	489.62	
6/5/23	50499-41 Other Mat & Supplies,Veh Ma 20100	11970455	vehicle parts (unit 204) Pape Kenworth	4,967.98	4,967.98	
5/5/23	Accounts Payable 50499-41 Other Mat & Supplies, Veh Ma 20100 Accounts Payable	11970744	Vehicle parts (unit204) Pape Kenworth	311.72	311.72	
6/6/23	50499-41 Other Mat & Supplies,Veh Ma 20100 Accounts Payable	11973631	Vehicle parts Pape Kenworth	315.53	315.53	
6/7/23	50499-41 Other Mat & Supplies,Veh Ma 20100 Accounts Payable	11976466	Vehicle parts Pape Kenworth	539.42	539.42	
5/10/23	51200-60 Rentals & Leases, Admin 20100 Accounts Payable	80033459	June copier Pacific Office Automation/Lease	320.77	320.77	
6/1/23	50300-42 Outside Service, Non-Veh Mai 20100 Accounts Payable	62779	Pacific Site Management Pacific Site Management	591.34	591.34	
5/31/23	50501-10 Telephone, Operations 50501-60 Telephone, Admin 20100	INV-20410-52023	May phone service May phone service STREAMS	743.97 371.98	1,115.95	
5/18/23	Accounts Payable 50500-10 Utilities, Operations 50500-60 Utilities, Admin 20100 Accounts Payable	5/2023	May gas & electric May gas & electric PG & E	2,606.51 1,303.25	3,909.76	
5/22/23	50500-10 Utilities, Operations 50500-60 Utilities, Admin 20100 Accounts Payable	5/2023	May gas & electric May gas & electric Pacific Gas & Electric	10.60 5.30	15.90	
5/31/23	50300-10 Outside Services, Operations 20100 Accounts Payable	85290	DAR Tickets Prestige Printing & Graphics	2,597.28	2,597.28	
5/31/23	50499-41 Other Mat & Supplies,Veh Ma 20100 Accounts Payable	902141760	Vehicle parts (unit 205) Prevost Car, a division of	812.25	812.25	
5/31/23	50499-41 Other Mat & Supplies,Veh Ma 20100	902141761	Vehicle parts (unit 205) Prevost Car, a division of	544.40	544.40	

Purchase Journal For the Period From Jul 1, 2022 to Jun 30, 2023

Date	Account ID Account Description	Invoice/CM #	Line Description	Debit Amount	Credit Amount	
	Accounts Payable					
5/31/23	50499-41 Other Mat & Supplies,Veh Ma	902141762	Vehicle parts (unit 205)	344.60		
	20100 Accounts Payable		Prevost Car, a division of		344.60	
5/31/23	50499-41 Other Mat & Supplies,Veh Ma	902141763	Vehicle parts (unit 205)	69.44		
	20100 Accounts Payable		Prevost Car, a division of		69.44	
5/31/23	50499-41 Other Mat & Supplies,Veh Ma	902141764	Vehicle parts (unit 205)	348.01		
	20100 Accounts Payable		Prevost Car, a division of		348.01	
5/31/23	50499-41 Other Mat & Supplies,Veh Ma	902142199	vehicle parts (unit 205)	25.42		
	20100 Accounts Payable		Prevost Car, a division of		25.42	
6/2/23	50499-41 Other Mat & Supplies,Veh Ma	902144258	Vehicle parts (unit 205)	448.87		
	20100 Accounts Payable		Prevost Car, a division of		448.87	
6/5/23	50499-41 Other Mat & Supplies,Veh Ma	902145420	Vehicle parts (unit 205)	225.48		
	20100 Accounts Payable		Prevost Car, a division of		225.48	
5/3/23	50500-10 Utilities, Operations	0851-154836157	May garbage	588.48		
	50500-60 Utilities, Admin		May garbage	294.24		
	20100 Accounts Payable		Republic Services #851		882.72	
5/25/23	50499-60 Other Mat & Supplies, Admin	1649167198	Office Supplies	56.82		
	20100 Accounts Payable		Staples		56.82	
5/22/23	50300-42 Outside Service, Non-Veh Mai	6231	Fuel pump maintenance	6,853.38		
	20100 Accounts Payable		Superior Undergroud Tank Serv.		6,853.38	
5/1/23	50300-10 Outside Services, Operations	5/2023	May DAR, Tablets & Phones	2,410.42		
	20100 Accounts Payable		T-MOBILE		2,410.42	
5/17/23	50499-41 Other Mat & Supplies,Veh Ma	83031614	Vehicle parts (unit 603)	2,225.62		
	20100 Accounts Payable		The Aftermarket Parts Company, LLC		2,225.62	
5/17/23	50499-41 Other Mat & Supplies,Veh Ma	83031992	Vehicle parts (unit 601)	2,060.76		
	20100 Accounts Payable		The Aftermarket Parts Company, LLC		2,060.76	
5/31/23	50499-41 Other Mat & Supplies,Veh Ma	83044969	Vehicle parts (unit 603)	12,117.98		
	20100 Accounts Payable		The Aftermarket Parts Company, LLC		12,117.98	
6/1/23	50499-41 Other Mat & Supplies,Veh Ma	830466098	Vehicle parts (unit 201)	2,798.69		

Purchase Journal For the Period From Jul 1, 2022 to Jun 30, 2023

Date	Account ID Account Description	Invoice/CM #	Line Description	Debit Amount	Credit Amount	
	20100 Accounts Payable		The Aftermarket Parts Company, LLC		2,798.69	
5/19/23	50499-41	SWO071404-1	Vehicle parts (unit 206)	339.19		
	Other Mat & Supplies, Veh Ma 50300-41		Vehicle repair (unit 206)	1,347.50		
	Outside Service, Vehicle Main 20100 Accounts Payable		Tk Services, Inc.		1,686.69	
6/19/23	50300-41 Outside Service, Vehicle Mein	SW071292-1	Vehicle repair (unit 172)	939.87		
	Outside Service, Vehicle Main 20100 Accounts Payable		Tk Services, Inc.		939.87	
3/30/23	50300-10 Outside Services, Operations	INV0000001260	Hanover signs AVL/APC (Task 603-1/603-5)	16,300.00		
	20100 Accounts Payable		TransTrack Systems, Inc.		16,300.00	
3/30/23	50300-10	INV000001261	Hanover signs AVL/APC (Tasks	4,500.00		
	Outside Services, Operations 20100 Accounts Payable		603-1/603-14) TransTrack Systems, Inc.		4,500.00	
4/28/23	50300-10	INV000001286	RTA project (Import/set-up &	2,400.00		
	Outside Services, Operations 20100 Accounts Payable		training) TransTrack Systems, Inc.		2,400.00	
4/30/23	50300-10	INV0000001292	April maintenance & support	4,137.50		
	Outside Services, Operations 20100 Accounts Payable		TransTrack Systems, Inc.		4,137.50	
4/30/23	50300-10	INV0000001297	Hanover signs AVL/APC (Task 603-1/ 603-10)	16,900.00		
	Outside Services, Operations 20100 Accounts Payable		TransTrack Systems, Inc.		16,900.00	
4/30/23	50300-10 Outside Services, Operations	INV000001298	Ridecheck APP (Tasks 603-13)	500.00		
	20100 Accounts Payable		TransTrack Systems, Inc.		500.00	
5/31/23	50300-10 Outside Services, Operations	INV000001321	Hanover signs AVL/APC (Task 603-6 /603-10)	16,800.00		
	20100 Accounts Payable		TransTrack Systems, Inc.		16,800.00	
5/31/23	50300-10 Outside Services, Operations	INV000001323	May maintenance & support	4,137.50		
	20100 Accounts Payable		TransTrack Systems, Inc.		4,137.50	
4/3/23	50401-10 Fuel & Lubricants	837717	Diesel	1,434.15		
	20100 Accounts Payable		Western States Oil CO.		1,434.15	
5/19/23	50401-10 Fuel & Lubricente	839207	Diesel	29,730.29		
	Fuel & Lubricants 20100 Accounts Payable		Western States Oil CO.		29,730.29	
5/29/23	50401-10	839501	Diesel	25,961.13		
	Fuel & Lubricants 20100 Accounts Payable		Western States Oil CO.		25,961.13	
6/6/23	50300-41	1500-00932750	Waste pickup (used oil)	45.00		

Purchase Journal

Date	Account ID Account Description	Invoice/CM #	Line Description	Debit Amount	Credit Amount	
	Outside Service, Vehicle Main 20100 Accounts Payable		World Oil Environmental Services		45.00	
				1,691,669.32	1,691,669.32	

AGENDA ITEM 1.2 cont.

WCCTA - WestCAT Purchase Journal

Date	Account ID Account Description	Invoice/CM #	Line Description	Debit Amount	Credit Amount	
6/14/23	51200-10 Rentals & Leases, Operations	ARO0002096	Apr - Jun TC Bus bay rental	24,045.00		
	20100 Accounts Payable		AC Transit		24,045.00	
5/22/23	50300-42 Outside Service, Non-Veh Mai	54874	May inspection	110.00		
	20100 Accounts Payable		Afforda-Test		110.00	
6/21/23	50300-42 Outside Service, Non-Veh Mai	54875	Jun inspection	110.00		
	20100 Accounts Payable		Afforda-Test		110.00	
6/13/23	50300-43 O/S Service, Non-Veh, Compu	32	IT work (6/13 - 6/17/23)	1,000.00		
	20100 Accounts Payable		Alexander L Petty		1,000.00	
6/20/23	50300-43 O/S Service, Non-Veh, Compu	33	IT work (6/20 - 6/24/23)	1,000.00		
	20100 Accounts Payable		Alexander L Petty		1,000.00	
6/25/23	50300-43 O/S Service, Non-Veh, Compu	34	IT work (6/25 - 6/30/23)	1,300.00		
	20100 Accounts Payable		Alexander L Petty		1,300.00	
6/8/23	10400 Prepaid Expenses	10143411	FY23/24 Property insurance	32,283.15		
	20100 Accounts Payable		Alliant Insurance Services, Inc.		32,283.15	
7/13/23	50501-10 Telephone, Operations	000020093237	May & Jun phone svc	104.82		
	50501-60 Telephone, Admin		May & Jun phone svc	52.41		
	20100 Accounts Payable		AT&T		157.23	
6/8/23	50300-42 Outside Service, Non-Veh Mai	22684	Service call for new pressure washer	3,700.00		
	20100 Accounts Payable		East Bay Automotive Equipment, LLC		3,700.00	
7/3/23	50300-10 Outside Services, Operations	20710628	Monitoring fee- Fire (8/1 - 10/31/23)	432.76		
	50300-60 Outside Services, Admin		Monitoring fee - Fire (8/1 - 10/31/23)	216.38		
	20100 Accounts Payable		Bay Alarm Company		649.14	
1/13/23	50901-60 Dues & Subscriptions, Admin	715	2023 membership renewal	200.00		
	20100 Accounts Payable		Bay Front Chamber of Commerce		200.00	
6/9/23	50499-41 Other Mat & Supplies,Veh Ma	C63069	Vehicle parts	4,932.90		
	20100 Accounts Payable		Buchanan Auto Electric Inc.		4,932.90	
6/4/23	50499-60 Other Mat & Supplies, Admin	Stmt 5/5 - 6/4/23	Staples (Office Supplies)	222.76		
	50300-43 O/S Service, Non-Veh, Compu		Google Storage (IT Data storage)	29.99		
	50999-60 Miscellaneous Exp, Admin		Amazon Digital (Prime video	2.99		
	50499-42		Walmart.com (Building	108.47		

Purchase Journal

Date	Account ID Account Description	Invoice/CM #	Line Description	Debit Amount	Credit Amount
	Other Mat&Suppl, Non-Veh 50499-42 Other Mat&Suppl, Non-Veh		maintenance) Walmart.com (Building maintenance)	824.21	
	50499-41 Other Mat & Supplies, Veh Ma		Zaffiri Precision (vehicle parts)	630.08	
	50499-42 Other Mat&Suppl, Non-Veh		The Home Depot (Maintenance supplies for Bus stops)	134.79	
	50499-41 Other Mat & Supplies, Veh Ma		The Home Depot (Vehicle parts)	29.54	
	50300-43 O/S Service, Non-Veh, Compu		Dropbox (Recurring monthly billing for 8 licenses)	240.00	
	50300-43 O/S Service, Non-Veh, Compu		Zoom (recurring monthly billing)	14.68	
	50300-43 O/S Service, Non-Veh, Compu		Microsoft (Office 365 Business premium monthly fee for additional support)	5.00	
	50300-43 O/S Service, Non-Veh, Compu		Microsoft (Annual subscription 5/23/23 - 5/22/24)	2,640.00	
	50499-43 OtherMat&Sup-Non-Veh, Co		Walmart.com (Computer supplies)	475.77	
	50499-42 Other Mat&Suppl, Non-Veh		Walmart.com (Building maintenance)	99.85	
	50499-41 Other Mat & Supplies, Veh Ma		Walmart.com (building supplies)	164.16	
	50908-10 Marketing & Advertising, Ope		UPwork (Social Media Marketing)	107.95	
	50908-10 Marketing & Advertising, Ope		UPwork (refund due to cancellation)		107.95
	50908-10 Marketing & Advertising, Ope		Docucopies.com (Printing-Bus schedule)	1,859.30	
	50908-10 Marketing & Advertising, Ope		Upwork (Social Media marketing)	107.95	
	50410-10 Postage, Operations		Stamps.com (recurring monthly service crg)	16.66	
	50410-60 Postage, Admin		Stamps.com (Recurring monthly service charge)	8.33	
	50902-60 Travel Expense, Admin		SP Plus Hyatt Regency Sacramento (Prking for CTA Spring Legislative Conference)	30.00	
	50300-60 Outside Services, Admin		UPwork (HR Policies & Handbook)	107.95	
	50300-60 Outside Services, Admin		Upwork (HR policies & handbook)	236.25	
	50300-43 O/S Service, Non-Veh, Compu		GODADDY.com (Domain renewal)	21.17	
	50300-60 Outside Services, Admin		UPwork (HR policies & handbook)	52.50	
	20100 Accounts Payable		Bank of America Business Card		8,062.40
7/1/23	50600-10 Insurance, Operations	CAL 2021-0279	FY23/24 CALTIP liability	62,346.67	
	10400 Prepaid Expenses		inusrance FY23/24 C ALTIP liability insurance	311,733.33	
	20100 Accounts Payable		CalTIP		374,080.00
7/13/23	10204 A/R Accrual - MV Liability In	14-2023-June	Jun ins & Admin fee	1,630.93	
	20100 Accounts Payable		CalTIP		1,630.93
6/28/23	50499-41 Other Mat & Supplies,Veh Ma	137988	Vehicle parts	2,333.08	
	20100 Accounts Payable		Chuck's Brake & Wheel		2,333.08
6/25/23	50499-41 Other Mat & Supplies,Veh Ma	1539	Degreaser for mechanics	329.01	
	20100 Accounts Payable		Cinchem LLC		329.01

Purchase Journal

Date	Account ID Account Description	Invoice/CM #	Line Description	Debit Amount	Credit Amount	
7/9/23	50300-42 Outside Service, Non-Veh Mai 20100 Accounts Payable	1542	Facilities supplies Cinchem LLC	453.78	453.78	
6/15/23	50499-41 Other Mat & Supplies,Veh Ma 20100 Accounts Payable	4152744030	Jun uniform Cintas Corporation	620.71	620.71	
6/22/23	50499-41 Other Mat & Supplies,Veh Ma 20100 Accounts Payable	4159441492	Jun uniform Cintas Corporation	606.81	606.81	
6/29/23	50499-41 Other Mat & Supplies,Veh Ma 20100 Accounts Payable	4160132391	Jun uniform Cintas Corporation	606.61	606.61	
7/6/23	50499-41 Other Mat & Supplies,Veh Ma 20100 Accounts Payable	4160758037	Jul uniform Cintas Corporation	606.60	606.60	
7/3/23	50501-10 Telephone, Operations 50501-60 Telephone, Admin 20100 Accounts Payable	001000784802	Jul fiber network (7/1 - 7/31/23) Jul fiber network (7/1/ - 7/31/23) Comcast Business	1,066.67 533.33	1,600.00	
6/22/23	50903-60 Fees, Admin 20100 Accounts Payable	IN0285340 (A)	Non filing business plan - late fee Contra Costa Health Services	1,367.00	1,367.00	
7/12/23	50215-60 Fringe Benefits, Admin 20200 Accrued Payroll Liabilities 20100 Accounts Payable	13021	Jul LTD Jul Supplemental BCC	817.87 209.41	1,027.28	
6/30/23	50500-10 Utilities, Operations 50500-60 Utilities, Admin 20100 Accounts Payable	52926 6/2023	Water service (4/26 - 6/26/30) Water service (4/26 - 6/26/23) East Bay Municipal Utility District	275.93 137.97	413.90	
6/30/23	50500-10 Utilities, Operations 50500-60 Utilities, Admin 20100 Accounts Payable	529339 6/2023	Water service (4/26 - 6/26/23) Water service (4/26 - 6/26/23) East Bay Municipal Utility District	646.87 323.43	970.30	
11/11/22	50499-41 Other Mat & Supplies,Veh Ma 20100 Accounts Payable	160813	Vehicle parts Lifestyle Mobility	206.04	206.04	
6/20/23	50499-41 Other Mat & Supplies,Veh Ma 20100 Accounts Payable	161468	Vehicle parts Lifestyle Mobility	268.55	268.55	
6/13/23	50401-10 Fuel & Lubricants	23-847479	Anti-Freeze	374.25		

Purchase Journal

Date	Account ID Account Description	Invoice/CM #	Line Description	Debit Amount	Credit Amount	
	20100 Accounts Payable		Flyers Energy, LLC (RCP)		374.25	
6/13/23	50401-10	23-847480	Mobil	1,770.05		
	Fuel & Lubricants 20100 Accounts Payable		Flyers Energy, LLC (RCP)		1,770.05	
6/26/23	50401-10	23-856760	Mobil	1,781.62		
	Fuel & Lubricants 20100 Accounts Payable		Flyers Energy, LLC (RCP)		1,781.62	
7/3/23	50401-10 Evol & Lubriconto	23-862655	DEF	950.72		
	Fuel & Lubricants 20100 Accounts Payable		Flyers Energy, LLC (RCP)		950.72	
6/26/23	11105 Oper, Maint & Admin Facility		Bus wash scope - Task order 5 - (TDA)	8,432.42		
	20100 Accounts Payable		Gannett Fleming, Inc.		8,432.42	
7/3/23	50300-42 Outside Service, Non-Veh Mei	INV2015	Jun cleaning svcs	2,301.00		
	Outside Service, Non-Veh Mai 20100 Accounts Payable		GCI JANITORIAL SERVICES		2,301.00	
6/16/23	50499-41 Other Mat & Supplies,Veh Ma	41054062	Vehicle parts (Bus# 409)	1,506.87		
	20100 Accounts Payable		Gillig LLC		1,506.87	
6/30/23	50499-41 Other Mat & Supplies Veh Ma	41059116	Vehicle parts (Bus# 405)	1,053.92		
	Other Mat & Supplies, Veh Ma 20100 Accounts Payable		Gillig LLC		1,053.92	
7/5/23	10202 A/R Accrual - MV & Insuranc	41059891	Vehicle parts (Bus# 416)	1,118.01		
	20100 Accounts Payable		Gillig LLC		1,118.01	
6/9/23	50300-43 O/S Service, Non-Veh, Compu	SIN230010055	Hosting fee for Hawk subscription	14,335.00		
	20100 Accounts Payable		Hanover Displays, Inc.		14,335.00	
6/13/23	50300-60 Outside Services, Admin	1350453	May legal svcs	11,294.75		
	20100 Accounts Payable		Hanson Bridgett LPP		11,294.75	
7/10/23	50215-60 Fringe Benefits, Admin	334910	Jul dental insurance	619.00		
	50215-42 Fringe Benefits, Non-Veh Mai		Jul dental insurance	54.52		
	50215-43 Fringe Benefits, Non-Veh, Co		Jul dental insurance	54.52		
	20100 Accounts Payable		Health Care Dental		728.04	
6/15/23	50499-41 Other Mat & Supplies Veh Ma	FOW351647	Vehicle parts	1,109.52		
	Other Mat & Supplies, Veh Ma 20100 Accounts Payable		Hilltop Ford		1,109.52	
6/23/23	50499-41 Other Met & Supplies Veh Me	FOW351975	Vehicle parts	191.95		
	Other Mat & Supplies, Veh Ma 20100 Accounts Payable		Hilltop Ford		191.95	
	Accounts Payable					

Purchase Journal

Date	Account ID Account Description	Invoice/CM #	Line Description	Debit Amount	Credit Amount	
6/23/23	50499-41 Other Mat & Supplies,Veh Ma	FOW351976	Vehicle parts	81.16		
	20100 Accounts Payable		Hilltop Ford		81.16	
5/29/23	50499-41 Other Mat & Supplies,Veh Ma	FOW352154	Vehicle parts	181.03		
	20100 Accounts Payable		Hilltop Ford		181.03	
/3/23	50499-41 Other Mat & Supplies,Veh Ma	FOW352156	Vehicle parts	544.14		
	20100 Accounts Payable		Hilltop Ford		544.14	
/25/23	50499-42 Other Mat&Suppl, Non-Veh	627162	Facility Tools	529.90		
	20100 Accounts Payable		Inland Empire Industrial Supplies, Inc		529.90	
/1/23	50300-41 Outside Service, Vehicle Main	158335	Tire repair	1,994.04		
	20100 Accounts Payable		J & O's Commercial Tire Center		1,994.04	
/15/23	50402-10 Tires & Tubes	158493	Jun tires	6,135.38		
	20100 Accounts Payable		J & O's Commercial Tire Center		6,135.38	
/22/23	50402-10 Tires & Tubes	158642	Jun tires	2,728.31		
	20100 Accounts Payable		J & O's Commercial Tire Center		2,728.31	
/7/23	50300-41 Outside Service, Vehicle Main	158921	Tire repair	1,714.18		
	20100 Accounts Payable		J & O's Commercial Tire Center		1,714.18	
/1/23	50215-60 Fringe Benefits, Admin	8/2023	August Medical insurance	9,236.21		
	50215-42 Fringe Benefits, Non-Veh Mai		August Medical Insurance	1,253.67		
	20100 Accounts Payable		Kaiser Foundation Health Plan, Inc.		10,489.88	
/26/23	50499-41 Other Mat & Supplies,Veh Ma	101190099	Vehicle parts	397.69		
	20100 Accounts Payable		Kimball Midwest		397.69	
/6/23	50499-41 Other Mat & Supplies,Veh Ma	101216996	Vehicle parts	295.84		
	20100 Accounts Payable		Kimball Midwest		295.84	
/10/23	50499-41 Other Mat & Supplies,Veh Ma	1012253553	Vehicle parts	85.62		
	20100 Accounts Payable		Kimball Midwest		85.62	
6/30/23	50110-60 ADA, Sec 15 Data, SRTP, Ad	017782	Job classification, Planning & Development	2,931.25		
	20100 Accounts Payable		Koff & Associates		2,931.25	
/2/23	50300-42 Outside Service, Non-Veh Mai	11757	Toilet repair	875.00		
	20100		Kurt's Plumbing & Heating		875.00	

Purchase Journal

Date	Account ID Account Description	Invoice/CM #	Line Description	Debit Amount	Credit Amount	
	Accounts Payable					
6/15/23	50300-42 Outside Service, Non-Veh Mai	11767	Bathroom repair (women)	475.00		
	20100 Accounts Payable		Kurt's Plumbing & Heating		475.00	
7/8/23	11105 Oper, Maint & Admin Facility	11759	Bus wash repair- (TDA)	1,500.00		
	20100 Accounts Payable		Kurt's Plumbing & Heating		1,500.00	
6/14/23	50908-10 Marketing & Advertising, Ope	SIN11308320	Business Sweat shirt & Logo	535.10		
	20100 Accounts Payable		Land's End Business Outfitters		535.10	
6/19/23	50908-10 Marketing & Advertising, Ope	SIN11315042	Business Polo shirts & Logo	548.51		
	20100 Accounts Payable		Land's End Business Outfitters		548.51	
6/27/23	50908-10 Marketing & Advertising, Ope	SIN11333484	Business Polo Shirts & Logo	3,342.49		
	20100 Accounts Payable		Land's End Business Outfitters		3,342.49	
6/30/23	50800-10 Durahasad Transportation One	6/2023	June Liability insurance	17,117.82		
	Purchased Transportation, Ope 50800-41 Purchased Transp, Veh Maint		June maintenance	87,856.00		
	50800-10 Purchased Transportation, Ope		June service	618,207.09		
	50800-10 Purchased Transportation, Ope		Less: CR for Road Sup/Dispatchers		17,199.35	
	50800-10 Purchased Transportation, Ope		Less: June Estimate		697,583.60	
	20100 Accounts Payable		MV Transportation		8,397.96	
7/4/23	50800-10 Purchased Transportation, Ope	124350	Estimated July service	689,752.85		
	20100 Accounts Payable		MV Transportation		689,752.85	
6/24/23	50499-41 Other Mat & Supplies Veh Ma	493787	Vehicle parts	8,045.30		
	Other Mat & Supplies, Veh Ma 20100 Accounts Payable		Lim Automative Supply, Inc.		8,045.30	
4/28/23	50499-41 Other Mat & Supplies,Veh Ma	11892956	Vehicle parts	1,252.55		
	20100 Accounts Payable		Pape Kenworth		1,252.55	
6/15/23	50499-41 Other Mat & Supplies,Veh Ma	11994468	Vehicle parts	399.45		
	20100 Accounts Payable		Pape Kenworth		399.45	
6/15/23	50499-41 Other Mat & Supplies,Veh Ma	11994791	Vehicle parts (Bus# 203)	236.45		
	20100 Accounts Payable		Pape Kenworth		236.45	
6/16/23	50499-41 Other Met & Supplies Veh Me	11997983	Vehicle parts (Bus# 413)	169.06		
	Other Mat & Supplies, Veh Ma 20100 Accounts Payable		Pape Kenworth		169.06	
6/16/23	50499-41	11999501	Vehicle parts (Bus# 413)	1,037.73		

Purchase Journal

Date	Account ID Account Description	Invoice/CM #	Line Description	Debit Amount	Credit Amount	
	Other Mat & Supplies,Veh Ma 20100 Accounts Payable		Pape Kenworth		1,037.73	
6/21/23	50499-41 Other Mat & Supplies,Veh Ma 20100 Accounts Payable	12006532	Vehicle parts (Bus# 167) Pape Kenworth	555.32	555.32	
6/22/23	50499-41 Other Mat & Supplies,Veh Ma 20100 Accounts Payable	12009563	Vehicle parts (Bus# 601) Pape Kenworth	1,001.20	1,001.20	
7/3/23	50499-41 Other Mat & Supplies,Veh Ma 20100 Accounts Payable	14013938	Vehicle parts (Bus# 601) Pape Kenworth	279.32	279.32	
7/3/23	50499-41 Other Mat & Supplies,Veh Ma 20100 Accounts Payable	14014144	Vehicle parts (Bus# 601) Pape Kenworth	1,159.82	1,159.82	
7/7/23	50499-41 Other Mat & Supplies,Veh Ma 20100 Accounts Payable	14023273	Vehicle parts (Bus# 204) Pape Kenworth	227.29	227.29	
7/7/23	50499-41 Other Mat & Supplies,Veh Ma 20100 Accounts Payable	14023287	Vehicle parts (Bus# 412) Pape Kenworth	234.79	234.79	
7/3/23	50300-41 Outside Service, Vehicle Main 20100 Accounts Payable	23-17364	Towing service (Bus# 31) Olivers Tow	204.38	204.38	
7/3/23	50300-41 Outside Service, Vehicle Main 20100 Accounts Payable	23-17993	Towing service (Bus# 33) Olivers Tow	255.94	255.94	
6/13/23	50800-10 Purchased Transportation, Ope 20100 Accounts Payable	202301-Westcat	Jan pilot program Central Contra Costa Transit Authority	2,281.07	2,281.07	
6/13/23	50800-10 Purchased Transportation, Ope 20100 Accounts Payable	202302-Westcat	Feb pilot program Central Contra Costa Transit Authority	2,402.63	2,402.63	
6/13/23	50800-10 Purchased Transportation, Ope 20100 Accounts Payable	202303-Westcat	Mar pilot program Central Contra Costa Transit Authority	2,899.05	2,899.05	
6/13/23	50800-10 Purchased Transportation, Ope 20100 Accounts Payable	202304-Westcat	Apr pilot program Central Contra Costa Transit Authority	2,748.37	2,748.37	
6/19/23	50800-10 Purchased Transportation, Ope 20100 Accounts Payable	202305-West	May pilot program Central Contra Costa Transit Authority	2,607.95	2,607.95	
7/8/23	51200-60 Rentals & Leases, Admin	80369206	Jul copier	320.77		

Purchase Journal

Date	Account ID Account Description	Invoice/CM #	Line Description	Debit Amount	Credit Amount	
	20100 Accounts Payable		Pacific Office Automation/Lease		320.77	
6/26/23	50300-41	6923374-00	Vehicle repair (Bus# 205)	814.50		
	Outside Service, Vehicle Main 20100 Accounts Payable		Pacific Power Group, LLC		814.50	
7/1/23	50300-42 Outside Service, Non-Veh Mai	62872	Jul landscaping	591.34		
	20100 Accounts Payable		Pacific Site Management		591.34	
6/30/23	50501-10 Telephone, Operations	INV-20460-62023	Jun phone service	744.13		
	50501-60 Telephone, Admin		Jun phone service	372.07		
	20100 Accounts Payable		STREAMS		1,116.20	
6/16/23	50500-10	6/2023	Jun gas & electric	3,017.62		
	Utilities, Operations 50500-60		Jun gas & electric	1,508.81		
	Utilities, Admin 20100 Accounts Payable		PG & E		4,526.43	
6/20/23	50500-10	6/2023	Jun gas & electric	10.51		
	Utilities, Operations 50500-60		Jun gas & electric	5.26		
	Utilities, Admin 20100 Accounts Payable		Pacific Gas & Electric		15.77	
6/16/23	50499-41	902155702	Vehicle parts (Unit# 206)	203.39		
	Other Mat & Supplies, Veh Ma 20100 Accounts Payable		Prevost Car (US) Inc.		203.39	
6/21/23	50499-41 Other Mat & Supplies Veh Ma	902159435	Vehicle parts (Bus# 205)	507.02		
	Other Mat & Supplies, Veh Ma 20100 Accounts Payable		Prevost Car (US) Inc.		507.02	
6/30/23	50500-10 Utilities, Operations	0851-154865890	Jun garbage	588.48		
	50500-60 Utilities, Admin		Jun garbage	294.24		
	20100 Accounts Payable		Republic Services #851		882.72	
6/20/23	50908-10 Marketing & Advertising One	5516	Website maintenance & updates	1,620.00		
	Marketing & Advertising, Ope 20100 Accounts Payable		Rico Visuals		1,620.00	
6/1/23	10400 Promid Exponence	65045	Annual Subscription (7/1/23 - 6/30/24)	9,720.00		
	Prepaid Expenses 20100 Accounts Payable		Ron Turley Associates		9,720.00	
6/25/23	50499-60 Other Met & Surpline Admin	1649742314	Office supplies	69.12		
	Other Mat & Supplies, Admin 20100 Accounts Payable		Staples		69.12	
6/21/23	50300-10	6/2023	Jun DAR, Tablets & Phones	2,430.40		
	Outside Services, Operations 20100 Accounts Payable		T-MOBILE		2,430.40	

Purchase Journal

For the Period From Jul 1, 2022 to Aug 31, 2023 Filter Criteria includes: 1) Unposted Transactions only; 2) Includes Drop Shipments. Report order is by Vendor ID. Report is printed in Detail Format.

Other Mar. & Supplies, Veh. Ma Accounts PayableThe Aftermarket Parts Company, LLC54.296/12/2350499-41 Accounts Payable\$3050032Vehicle parts (Unit# 203)1,104.98 The Aftermarket Parts Company, LLC1,104.986/13/2350499-41 Supplies, Veh. Ma 20100\$3057186Vehicle parts (unit# 203)131.64 The Aftermarket Parts Company, LLC131.646/13/2350499-41 Supplies, Veh. Ma 20100\$3057186Vehicle parts (Bus# 203)293.29 The Aftermarket Parts Company, LLC131.646/16/2350499-41 Other Mar. & Supplies, Veh. Ma Accounts Payable\$307025Vehicle aprts (Bus# 203)0.92 The Aftermarket Parts Company, LLC293.296/26/2350499-41 Other Mar. & Supplies, Veh. Ma Accounts Payable\$307025Vehicle parts (Bus# 203)0.92 The Aftermarket Parts Company, LLC293.296/30/2350499-41 Accounts Payable\$307035Vehicle parts (Bus# 003)6.676.86 The Aftermarket Parts Company, LLC0.926/30/2350499-41 Accounts Payable\$3077930Vehicle parts (Bus# 204)69.666/30/2350499-41 Accounts Payable\$39772 BiselSider Parts Company, The Aftermarket Parts Company, LLC69.666/30/2350409-41 Accounts Payable\$39772 BiselSider Parts Company, LLC69.666/30/2350409-41 Accounts Payable\$39772 BiselSider Parts Company, LLC69.666/30/2350401-10 Fuel & Lubricants 20100 Accounts Payable\$39772 BiselSid	Date	Account ID Account Description	Invoice/CM #	Line Description	Debit Amount	Credit Amount
20100 Accounts Payable The Altermarket Parts Company. LLC 54.29 LLC 6/12/23 50499-41 Other Mat & Supplies, Veh Ma 20100 83056032 Vehicle parts (Unit# 203) 1,104.98 The Altermarket Parts Company. 1,104.98 6/13/23 50499-41 Other Mat & Supplies, Veh Ma 20100 83057186 Vehicle parts (unit# 203) 131.64 6/13/23 50499-41 Other Mat & Supplies, Veh Ma 20100 83067186 Vehicle parts (Bus# 203) 293.29 6/16/23 50499-41 Other Mat & Supplies, Veh Ma 20100 8307025 Vehicle parts (Bus# 203) 0.92 6/26/23 Other Mat & Supplies, Veh Ma 20100 8307025 Vehicle parts (Bus# 203) 0.92 6/26/23 Other Mat & Supplies, Veh Ma 20100 83070513 Vehicle parts (Bus# 203) 0.92 6/26/23 Other Mat & Supplies, Veh Ma 20100 8307025 Vehicle parts (Bus# 203) 0.676.86 6/20/23 Other Mat & Supplies, Veh Ma 20100 83077513 Vehicle parts (Bus# 204) 69.66 7/2/23 50499-41 Other Mat & Supplies, Veh Ma 20100 83077930 Vehicle parts (Bus# 204) 69.66 6/26/23 Supplies, Veh Ma 20100 839772 Diesel </td <td>6/9/23</td> <td></td> <td>83054567</td> <td>Vehicle parts (Bus# 203)</td> <td>54.29</td> <td></td>	6/9/23		83054567	Vehicle parts (Bus# 203)	54.29	
Other Mark & Supplies, Veh Ma Accounts PayableS3057186The Aftermarket Parts Company, LC1.104.98613/2350499-41 Accounts Payable83057186Vehicle parts (unit# 203)131.64 The Aftermarket Parts Company, LC131.64616/2350409-41 Accounts Payable83061329Vehicle parts (Bus# 203)293.29 20100616/2350409-41 Accounts Payable83070025Vehicle parts (Bus# 203)0.92 The Aftermarket Parts Company, LC203.29 Accounts Payable626/2350409-41 Other Mat & Supplies, Veh Ma 2010083070025Vehicle parts (Bus# 203)0.92 The Aftermarket Parts Company, LC0.92 Accounts Payable630/2350409-41 Other Mat & Supplies, Veh Ma 2010083075413Vehicle parts (Bus# 603)6.676.86 The Aftermarket Parts Company, LC0.92 6.676.86630/2350409-41 Other Mat & Supplies, Veh Ma 2010083075413Vehicle parts (Bus# 204)69.66 The Aftermarket Parts Company, LC6.676.867/8/2350409-41 Other Mat & Supplies, Veh Ma 2010083077930Vehicle parts (Bus# 204)69.66 The Aftermarket Parts Company, LC69.666/8/2350401-10 Feel & Laftricams 20100839772Diesel29.858.00 Western States Oil CO. Accounts Payable30.482.82 29.858.006/14/2350401-10 Feel & Laftricams 20100 Accounts Payable840268Diesel30.266.92 29.238.626/14/2350401-10 Accounts Payable840571Diesel29.238.62 20.0029.238.626/12/23		20100				54.29
20100 Accounts Payable The Aftermarket Parts Company, LLC 1,104.98 6/13/23 50499-41 Other Mar & Supplies, Veh Ma 33057186 Vehicle parts (unif# 203) 131.64 6/16/23 50499-41 Other Mar & Supplies, Veh Ma 33061329 Vehicle aprts (Bus# 203) 293.29 6/16/23 50499-41 Other Mar & Supplies, Veh Ma 3307025 Vehicle parts (Bus# 203) 0.92 6/260/23 50499-41 Other Mar & Supplies, Veh Ma 3007025 Vehicle parts (Bus# 203) 0.92 6/270/23 50499-41 Other Mar & Supplies, Veh Ma 30075413 Vehicle parts (Bus# 204) 69.66 6/270/23 50499-41 Other Mar & Supplies, Veh Ma 30075413 Vehicle parts (Bus# 204) 69.66 7/5/23 50499-41 Other Mar & Supplies, Veh Ma 3007930 Vehicle parts (Bus# 204) 69.66 7/5/23 50491-10 Accounts Payable 83077930 Vehicle parts (Bus# 204) 69.66 7/5/23 50491-10 Accounts Payable 839772 Diesel 29.858.00 6/27/23 50401-10 Accounts Payable 839963 Diesel & Gas 30.482.82 7/10/23 50401-10 Fuel & Labricant	6/12/23		83056032	Vehicle parts (Unit# 203)	1,104.98	
Other Mar & Supplies, Veh Ma Accounts PayableB3061329Vehicle aprts (Bus# 203)293.296/16/2350499-41 2010083070025Vehicle parts (Bus# 203)0.926/26/2350499-41 Other Mar & Supplies, Veh Ma 2010083070025Vehicle parts (Bus# 203)0.926/30/2350499-41 Other Mar & Supplies, Veh Ma 2010083075413Vehicle parts (Bus# 203)0.926/30/2350499-41 Other Mar & Supplies, Veh Ma 2010083075413Vehicle parts (Bus# 603)6,676.866/30/2350499-41 Other Mar & Supplies, Veh Ma 2010083075413Vehicle parts (Bus# 603)6,676.867/5/2350499-41 Other Mar & Supplies, Veh Ma 2010083077930Vehicle parts (Bus# 204)69.667/5/2350499-41 Other Mar & Supplies, Veh Ma 2010083077930Vehicle parts (Bus# 204)69.667/5/2350401-10 Fuel & Lubricants 20100839772Diesel29,858.006/8/2350401-10 Fuel & Lubricants 20100839772Diesel30,482.826/22/2350401-10 Fuel & Lubricants 20100840268Diesel & Gas Western States Oil CO.30,482.826/22/2350401-10 Fuel & Lubricants 20100840571Diesel29,238.626/21/2350401-10 Fuel & Lubricants 20100840571Diesel29,238.626/21/2350401-10 Fuel & Lubricants 2010046871416Jun pest control30,266.927/1/2350400-10 Fuel & Lubricants 2010046871416Jun pest control29,238		20100				1,104.98
20100 The Aftermarket Parts Company, 131.64 6/16/23 \$0499-41 \$3061329 Vehicle apris (Bus# 203) 293.29 0/16/23 \$0499-41 \$3070025 Vehicle apris (Bus# 203) 0.92 0/26/23 \$0499-41 \$3070025 Vehicle parts (Bus# 203) 0.92 0/26/23 \$0499-41 \$3070025 Vehicle parts (Bus# 203) 0.92 0/26/23 \$0499-41 \$3075413 Vehicle parts (Bus# 203) 6.676.86 0/16/23 \$0499-41 \$3077930 Yehicle parts (Bus# 204) 69.66 7/5/23 \$0499-41 \$3077930 Vehicle parts (Bus# 204) 69.66 0/16/24 \$0401-10 \$3077930 Vehicle parts (Bus# 204) 69.66 7/5/23 \$0499-41 \$3077930 Vehicle parts (Bus# 204) 69.66 0/16/24 \$1000 The Aftermarket Parts Company, £0.676.86 0/16/25 \$0401-10 \$3077930 Vehicle parts (Bus# 204) 69.66 0/16/24 \$0401-10 \$3077930 Vehicle parts (Bus# 204) 69.66 0/16/25 \$0401-10 \$3026692 \$30,482.82 0/16/25 \$0401-10 \$3026692 \$30,482.82 0/10/25 \$0401-10 \$40268 Diesel 30,266.92 <td>6/13/23</td> <td></td> <td>83057186</td> <td>Vehicle parts (unit# 203)</td> <td>131.64</td> <td></td>	6/13/23		83057186	Vehicle parts (unit# 203)	131.64	
Other Mat & Supplies, Veh Ma 20100 Accounts PayableB3070025 LLCVehicle parts (Bus# 203) The Aftermarket Parts Company, LLC0.92 0.92626/2350499-41 20100 Accounts Payable83075413 20100Vehicle parts (Bus# 603) The Aftermarket Parts Company, LLC0.92 0.92630/2350499-41 Other Mat & Supplies, Veh Ma 20100 Accounts Payable83075413 LLCVehicle parts (Bus# 603) The Aftermarket Parts Company, LLC6.676.86 6.676.867/5/2350499-41 Other Mat & Supplies, Veh Ma 20100 Accounts Payable83077930 LLCVehicle parts (Bus# 204) The Aftermarket Parts Company, LLC69.66 6.676.866/8/2350401-10 Fuel & Lubricants 20100 Accounts Payable839772 BisslDiesel29.858.00 29.858.006/14/2350401-10 Fuel & Lubricants 20100 Accounts Payable839772 BisslDiesel & Gas Bissl30.482.82 30.482.826/22/2350401-10 Fuel & Lubricants 20100 Accounts Payable840268 BisslDiesel Bissl30.266.92 Accounts Payable6/12/2350401-10 Fuel & Lubricants 20100 Accounts Payable840268 BisslDiesel Bissl29.238.62 Bissl29.238.62 Bissl7/1/2350401-10 Fuel & Lubricants 20100 Accounts Payable66871416 BisslJun pest control Bissl60.43 Bissl7/1/2350300-40 Counts Payable66871416 BisslJun pest control Bissl60.43 Bissl7/1/2350300-41 Ditisslé Service, Admin 20100 Accounts Payable100-00941951<		20100				131.64
20100 The Aftermarket Parts Company, LLC 293.29 626c23 50499-41 Other Matt & Supplies, Veh Ma 20100 83070025 Vehicle parts (Bus# 203) 0.92 630c23 50499-41 Other Matt & Supplies, Veh Ma 20100 83075413 Vehicle parts (Bus# 603) 6,676.86 7/5/23 50499-41 Other Matt & Supplies, Veh Ma 20100 83077930 Vehicle parts (Bus# 204) 69.66 7/5/23 50499-41 Other Matt & Supplies, Veh Ma 20100 83077930 Vehicle parts (Bus# 204) 69.66 7/5/23 50401-10 Other Matt & Supplies, Veh Ma 20100 830772 Diesel 29,858.00 6/8/23 50401-10 Fue & Lubricants 20100 839973 Diesel & Gas 30,482.82 6/14/23 50401-10 Fue & Lubricants 20100 839963 Diesel & Gas 30,482.82 6/22/23 50401-10 Fue & Lubricants 20100 840268 Diesel & Gas 30,482.82 6/22/23 50401-10 Fue & Lubricants 20100 840268 Diesel 29,238.62 7/1/23 50401-10 Fue & Lubricants 20100 840571 Diesel 29,238.62 7/1/23 50401-10 Fue & Lubricants 20100 46871416 Jun pest control 120.87 7/1/23 50300-40 Fue & Subricants 20100 46871416 Jun pest control 6.43 7/1/23 50300-41 Fue & Subrican	6/16/23		83061329	Vehicle aprts (Bus# 203)	293.29	
Other Mat & Supplies, Veh Ma Accounts PayableThe Aftermarket Parts Company, LLC0.926/30/23Od490-41 20100 Accounts Payable83075413Vehicle parts (Bus# 603)6,676.86 (Accounts Payable7/5/23Od490-41 20100 Accounts Payable83077930Vehicle parts (Bus# 204)69.66 (Bus# 204)69.667/5/23S0499-41 20100 Accounts Payable83077930Vehicle parts (Bus# 204)69.66666/8/23S0401-10 Fuel & Lubricants 20100 Accounts Payable839772Diesel29.858.00 Western States Oil CO.29.858.006/14/23Fuel & Lubricants 20100 Accounts Payable839963Diesel & Gas Western States Oil CO.30,482.82 30,482.826/22/23S0401-10 Fuel & Lubricants 20100 Accounts Payable840268Diesel30,266.92 Western States Oil CO.30,266.927/1/23S0401-10 Fuel & Lubricants 20100 Accounts Payable840571Diesel29,238.62 Jun pest control29,238.62 GUISU (CO.6/12/23S0401-10 Fuel & Lubricants 20100 Accounts Payable46871416Jun pest control60.43 GUISU (CO.6/12/23S0300-41 20100 Accounts Payable1500-00941951Waste pickup (used oil)50.00 Absury Environmental Services181.30 Accounts Payable		20100				293.29
20100 Accounts PayableThe Aftermarket Parts Company. LLC0.92 LLC6/30/2350499-41 Other Mat & Supplies, Veh Ma 20100 Accounts Payable83075413 The Aftermarket Parts Company. LLC6,676.86 6,676.867/5/2350499-41 Other Mat & Supplies, Veh Ma 20100 Accounts Payable83077930Vehicle parts (Bus# 603)6,676.86 6,676.867/5/2350499-41 Other Mat & Supplies, Veh Ma Other Mat & Supplies, Veh Ma Payable83077930Vehicle parts (Bus# 204)69,666/8/2350401-10 Payable839772Diesel29,858.00 Western States Oil CO.29,858.006/8/2350401-10 Fuel & Lubricants 20100 Accounts Payable839963Diesel & Gas30,482.826/2/2450401-10 Fuel & Lubricants 20100 Accounts Payable840268Diesel30,266.926/2/2350401-10 Fuel & Lubricants 20100 Accounts Payable840571Diesel29,238.62 Jun pest control29,238.626/1/2350300-10 Outside Services, Operations 20100 Accounts Payable46871416Jun pest control120.87 Jun pest control120.87 S0300-607/1/2350300-14 Outside Services, Admin 20100 Accounts Payable1500-00941951Waster pickup (used oil) Asbury Environmental Services50.00	6/26/23		83070025	Vehicle parts (Bus# 203)	0.92	
Other Mat & Supplies, Veh Ma Accounts PayableThe Aftermarket Parts Company, LLC6.676.867/5/2350499-41 Other Mat & Supplies, Veh Ma Other Mat & Supplies, Veh Ma 20100 Accounts Payable83077930Vehicle parts (Bus# 204)69.66 The Aftermarket Parts Company, LLC69.666/8/2350401-10 Fuel & Lubricants 20100 Accounts Payable839772Diesel Vestern States Oil CO.29,858.00 29,858.006/14/2350401-10 Fuel & Lubricants 20100 Accounts Payable839963Diesel & Gas Vestern States Oil CO.30,482.82 30,482.826/22/2350401-10 Fuel & Lubricants 20100 Accounts Payable840268Diesel Vestern States Oil CO.30,266.92 30,266.927/1/2350401-10 Fuel & Lubricants 20100 Accounts Payable840571Diesel Vestern States Oil CO.29,238.62 29,238.626/12/2350300-10 Outside Services, Operations Outside Services, Admin 20100 Accounts Payable46871416Jun pest control Vestern Exterminator Co.120.87 181.307/10/2350300-01 Outside Services, Admin Outside Services, Admin Outside Services, Admin DUIDO Accounts Payable50.00 Accounts Payable50.00 Accounts Payable		20100				0.92
20100 The Affermarket Parts Company, Accounts Payable 6,676.86 7/5/23 50499-41 04br Mat & Supplies, Veh Ma 20100 83077930 Vehicle parts (Bus# 204) 69.66 7/5/23 50499-41 69.66 The Affermarket Parts Company, LLC 69.66 6/8/23 50401-10 839772 Diesel 29,858.00 Fuel & Lubricants 20100 839963 Diesel & Gas 30,482.82 6/22/23 50401-10 839963 Diesel & Gas 30,266.92 6/22/23 50401-10 840268 Diesel 30,266.92 7/1/23 50401-10 840268 Diesel 30,266.92 7/1/23 50401-10 840571 Diesel 29,238.62 7/1/23 50401-10 840571 Diesel 29,238.62 7/1/23 50401-10 840571 Diesel 29,238.62 7/1/23 50300-10 46871416 Jun pest control 60.43 7/1/23 50300-61 46871416 Jun pest control 60.43 7/10/23 50300-61 46871416 Jun pest control 60.43 7/10/23 50300-61 46871416 Jun pest control 60.43 7/10/23 50300-61 Kestern Exterminator Co. 181.30	6/30/23		83075413	Vehicle parts (Bus# 603)	6,676.86	
Other Mat & Supplies, Veh Ma 20100 Accounts PayableThe Aftermarket Parts Company, LLC69.666/8/2350401-10 Fuel & Lubricants 20100 Fuel & Lubricants 20100839772Diesel Western States Oil CO.29,858.00 29,858.006/14/2350401-10 Fuel & Lubricants 20100 Accounts Payable839963Diesel & Gas Western States Oil CO.30,482.82 30,482.826/22/2350401-10 Fuel & Lubricants 		20100				6,676.86
20100 Accounts PayableThe Aftermarket Parts Company, LLC69.66 LLC6/8/2360401-10 Fuel & Lubricants 20100 Accounts Payable839772Diesel Vestern States Oil CO.29,858.00 29,858.006/14/2360401-10 Fuel & Lubricants 20100 Accounts Payable839963Diesel & Gas Vestern States Oil CO.30,482.82 30,482.826/22/2360401-10 Fuel & Lubricants 20100 Accounts Payable840268Diesel Vestern States Oil CO.30,266.92 30,266.927/1/2360401-10 Fuel & Lubricants 20100 Accounts Payable840571Diesel Vestern States Oil CO.29,238.62 29,238.626/12/2360300-10 Vustide Services, Operations 50300-60 Outside Services, Admin 20100 Accounts Payable46871416Jun pest control Mest pickup (used oil) Asbury Environmental Services120.87 181.30 20.000 Accounts Payable7/10/230300-041 Vustide Service, Vehicle Main 20100 Accounts Payable1500-00941951 Asbury Environmental ServicesMaste pickup (used oil) Asbury Environmental Services50.00 50.00 50.00	7/5/23		83077930	Vehicle parts (Bus# 204)	69.66	
Fuel & Lubricants 20100 Accounts PayableWestern States Oil CO.29,858.006/14/2350401-10 Fuel & Lubricants 20100 Accounts Payable839963Diesel & Gas30,482.82 30,482.826/22/2350401-10 Fuel & Lubricants 20100 Accounts Payable840268Diesel30,266.92 Western States Oil CO.30,266.92 30,266.927/1/2350401-10 Fuel & Lubricants 20100 Accounts Payable840571Diesel29,238.62 Western States Oil CO.29,238.62 29,238.626/12/2350300-10 Outside Services, Operations 50300-60 Accounts Payable46871416Jun pest control120.87 Jun pest control29,238.62 29,238.627/10/2350300-11 Outside Services, Operations 50300-60 Accounts Payable1500-00941951Waste pickup (used oil)50.00 50.00 Asbury Environmental Services50.00 50.00		20100				69.66
20100 Accounts PayableWestern States Oil CO.29,858.006/14/2350401-10 Fuel & Lubricants 20100 Accounts Payable839963Diesel & Gas30,482.826/22/2350401-10 Fuel & Lubricants 20100 Accounts Payable840268Diesel30,266.926/22/2350401-10 Fuel & Lubricants 20100 Accounts Payable840268Diesel30,266.927/1/2350401-10 Fuel & Lubricants 20100 Accounts Payable840571Diesel29,238.627/1/2350401-10 Fuel & Lubricants 20100 Accounts Payable840571Diesel29,238.626/12/2350300-10 Outside Services, Operations 50300-6046871416Jun pest control120.87 Jun pest control29,238.627/10/2350300-41 Outside Services, Vehicle Main 20100 Accounts Payable1500-00941951Waste pickup (used oil)50.00 Asbury Environmental Services50.00	6/8/23		839772	Diesel	29,858.00	
Fuel & Lubricants 20100 Accounts PayableWestern States Oil CO.30,482.826/22/2350401-10 Fuel & Lubricants 20100 Accounts Payable840268Diesel30,266.927/1/2350401-10 Fuel & Lubricants 20100 Accounts Payable840571Diesel29,238.627/1/2350401-10 Fuel & Lubricants 20100 Accounts Payable840571Diesel29,238.626/12/2350300-10 Outside Services, Operations 50300-60 Outside Services, Admin 20100 Accounts Payable46871416Jun pest control120.87 Jun pest control120.87 60.437/10/2350300-41 Outside Service, Vehicle Main 20100 Accounts Payable1500-00941951Waste pickup (used oil)50.00 Asbury Environmental Services50.00 50.00		20100		Western States Oil CO.		29,858.00
20100 Accounts PayableWestern States Oil CO.30,482.826/22/2350401-10 Fuel & Lubricants 20100 Accounts Payable840268Diesel30,266.927/1/2350401-10 Fuel & Lubricants 20100 Accounts Payable840571Diesel29,238.627/1/2350401-10 Fuel & Lubricants 20100 Accounts Payable840571Diesel29,238.626/12/2350300-10 Outside Services, Operations 50300-60 Outside Services, Admin 20100 Accounts Payable46871416Jun pest control120.877/10/2350300-41 Outside Service, Vehicle Main 20100 Accounts Payable1500-00941951Waste pickup (used oil)50.00 Asbury Environmental Services50.00	6/14/23		839963	Diesel & Gas	30,482.82	
Fuel & Lubricants 20100 Accounts PayableWestern States Oil CO.30,266.927/1/2350401-10 Fuel & Lubricants 20100 Accounts Payable840571Diesel29,238.626/12/2350300-10 Outside Services, Operations 50300-60 Outside Services, Admin 20100 Accounts PayableJun pest control120.877/10/2350300-41 Outside Service, Vehicle Main 20100 Accounts PayableI500-00941951 Asbury Environmental ServicesWaste pickup (used oil)50.007/10/2350300-41 Outside Service, Vehicle Main 20100 Accounts PayableI500-00941951 Asbury Environmental Services50.00		20100		Western States Oil CO.		30,482.82
20100 Accounts PayableWestern States Oil CO.30,266.927/1/2350401-10 Fuel & Lubricants 20100 Accounts Payable840571Diesel29,238.626/12/2350300-10 Outside Services, Operations 50300-60 Outside Services, Admin 20100 Accounts Payable46871416Jun pest control120.877/10/2350300-41 Outside Service, Vehicle Main 20100 Accounts Payable1500-00941951Waste pickup (used oil)50.007/10/2350300-41 Outside Service, Vehicle Main 20100 Accounts Payable1500-00941951Waste pickup (used oil)50.00	6/22/23		840268	Diesel	30,266.92	
Fuel & Lubricants 20100 Accounts PayableWestern States Oil CO.29,238.626/12/2350300-10 Outside Services, Operations 50300-60 Outside Services, Admin 20100 Accounts Payable46871416 Jun pest controlJun pest control120.87 Jun pest control120.87 60.43 Western Exterminator Co.7/10/2350300-41 Outside Service, Vehicle Main 20100 Accounts Payable1500-00941951 Asbury Environmental ServicesWaste pickup (used oil)50.00 50.00		20100		Western States Oil CO.		30,266.92
20100 Accounts PayableWestern States Oil CO.29,238.626/12/2350300-10 Outside Services, Operations 50300-60 Outside Services, Admin 20100 Accounts Payable46871416Jun pest control120.87 Jun pest control120.87 60.43 Western Exterminator Co.181.307/10/2350300-41 Outside Service, Vehicle Main 20100 Accounts PayableI500-00941951 Asbury Environmental ServicesWaste pickup (used oil)50.00 50.00	7/1/23		840571	Diesel	29,238.62	
Outside Services, Operations Jun pest control 60.43 Outside Services, Admin Jun pest control 60.43 Outside Services, Admin Western Exterminator Co. 181.30 Accounts Payable I500-00941951 Waste pickup (used oil) 50.00 7/10/23 50300-41 I500-00941951 Waste pickup (used oil) 50.00 Outside Service, Vehicle Main Asbury Environmental Services 50.00 Accounts Payable S0.00 S0.00		20100		Western States Oil CO.		29,238.62
50300-60 Jun pest control 60.43 Outside Services, Admin 20100 Western Exterminator Co. 181.30 Accounts Payable 1500-00941951 Waste pickup (used oil) 50.00 7/10/23 50300-41 I500-00941951 Waste pickup (used oil) 50.00 Outside Service, Vehicle Main 20100 Asbury Environmental Services 50.00	6/12/23		46871416	Jun pest control	120.87	
20100 Accounts Payable Western Exterminator Co. 181.30 7/10/23 50300-41 Outside Service, Vehicle Main 20100 Accounts Payable I500-00941951 Waste pickup (used oil) 50.00 Accounts Payable Asbury Environmental Services 50.00		50300-60		Jun pest control	60.43	
Outside Service, Vehicle Main 20100Asbury Environmental Services50.00Accounts Payable		20100		Western Exterminator Co.		181.30
20100 Asbury Environmental Services 50.00 Accounts Payable	7/10/23		I500-00941951	Waste pickup (used oil)	50.00	
2,139,269.40 2,139,269.40		20100		Asbury Environmental Services		50.00
					2,139,269.40	2,139,269.40

Purchase Journal

For the Period From Jul 1, 2023 to Jul 31, 2023 Filter Criteria includes: 1) Includes Drop Shipments. Report order is by Vendor ID. Report is printed in Detail Format.

Account ID Account Description	Invoice/CM #	Line Description	Debit Amount	Credit Amount
11104	5712	Final pymt on Phase 2 contract:	27,500.00	
Facility Repairs		Remodel Driver's Breakroom - (TDA)		
20100		Airtight Construction Co.		27,500.00
Accounts Payable		menuales of the electrony states that any segment		
			27,500.00	27,500.00
			27,50	0.00

AGENDA ITEM 1.3a

Monthly Management Report Summary

April, FY 22/23

System & Program Summary

	April FY 22/23	April FY 21/22	% Change	Year-To-Date FY 22/23	Year-To-Date FY 21/22	% Change
System Total				ł		1997 - 1997 - 1997 - 1997 - 1997 - 1997 - 1997 - 1997 - 1997 - 1997 - 1997 - 1997 - 1997 - 1997 - 1997 - 1997 -
Total Passengers	57,711	46,379	24.4	548,934	430,052	27.6
Revenue Passengers	51,207	41,350	23.8	420,958	338,287	24.4
Weekday Total Passengers	53,335	43,338	23.1	511,469	401,825	27.3
Saturday Total Passengers	2,777	2,117	31.2	24,490	18,294	33.9
Sunday Total Passengers	1,599	924	73.1	12,975	9,933	30.6
Weekday Average Passengers	2,667	2,064	29.2	2,413	1,895	27.3
Saturday Average Passengers	555	423	31.2	500	398	25.6
Sunday Average Passengers	320	231	38.5	270	207	30.4
Vehicle Revenue Hours	6,300.85	6,729.10	-6.4	65,519.64	65,265.34	0.4
Total Vehicle Hours	6,686.55	7,138.39	-6.3	69,614.82	69,359.95	0.4
Revenue Vehicle Miles	105,851.7	111,777.0	-5.3	1,104,402.5	1,075,045.2	2.7
Total Miles	127,356.0	134,079.0	-5.0	1,292,836.5	1,280,533.9	1.0
Dial-A-Ride Program						
Number of Weekdays	20	21	-4.8	207	210	-1.4
Number of Saturdays	5	5	0.0	49	46	6.5
Total Passengers	1,493	1,658	-10.0	15,689	15,634	0.4
Revenue Passengers	1,411	1,604	-12.0	13,156	13,385	-1.7
Weekday Total Passengers	1,323	1,480	-10.6	13,928	13,841	0.6
Saturday Total Passengers	170	178	-4.5	1,761	1,793	-1.8
Weekday Average Passengers	66	70	-5.7	67	66	1.5
Saturday Average Passengers	34	36	-5.6	36	39	-7.7
Vehicle Revenue Hours	733.27	937.92	-21.8	7,986.64	8,373.04	-4.6
Total Vehicle Hours	768.04	980.98	-21.7	8,427.73	8,907.27	-5.4
Productivity	2.04	1.77	15.3	1.96	1.87	4.8
Revenue Vehicle Miles	7,639.2	9,265.1	-17.5	85,126.8	83,106.3	2.4
Total Miles	8,505.0	10,328.7	-17.7	95,153.5	94,063.2	1.2
Express Routes Program				· · · · · · · · · · · · · · · · · · ·		
Number of Weekdays	20	21	-4.8	208	210	-1.0
Number of Saturdays	5	5	0.0	49	46	6.5
Number of Sundays	5	4	25.0	48	48	0.0
Total Passengers	24,247	18,769	29.2	229,198	177,199	29.3
Revenue Passengers	21,695	16,715	29.8	178,288	142,053	25.5
Weekday Total Passengers	20,591	16,440	25.2	198,672	154,902	28.3
Saturday Total Passengers	2,057	1,405	46.4	17,551	12,364	42.0
Sunday Total Passengers	1,599	924	73.1	12,975	9,933	30.6
Weekday Average Passengers	1,030	783	31.5	955	738	29.4
Saturday Average Passengers	411	281	46.3	358	269	33.1
Sunday Average Passengers	320	231	38.5	270	207	30.4
Vehicle Revenue Hours	2,096.28	2,147.00	-2.4	21,506.45	21,138.69	1.7
Total Vehicle Hours	2,228.03	2,284.07	-2.5	22,879.98	22,476.64	1.8
Productivity	11.57	8.74	32.4	10.66	8.38	27.2
Revenue Vehicle Miles	32,718.4	33,606.0	-2.6	336,651.9	318,448.5	5.7
Total Miles	35,084.4	36,072.3	-2.7	361,501.9	342,538.5	5.5



Monthly Management Report Summary

April, FY 22/23

System & Program Summary

	April FY 22/23	April FY 21/22	% Change	Year-To-Date FY 22/23	Year-To-Date FY 21/22	% Change
Local Fixed Routes Program	1					
Number of Weekdays	20	21	-4.8	209	210	-0.5
Number of Saturdays	5	5	0.0	49	46	6.5
Total Passengers	17,798	14,091	26.3	171,227	136,913	25.1
Revenue Passengers	14,354	11,394	26.0	117,129	95,991	22.0
Weekday Total Passengers	17,248	13,557	27.2	166,049	132,776	25.1
Saturday Total Passengers	550	534	3.0	5,178	4,137	25.2
Weekday Average Passengers	862	646	33.4	794	632	25.6
Saturday Average Passengers	110	107	2.8	106	90	17.8
Vehicle Revenue Hours	2,445.62	2,576.94	-5.1	25,339.63	25,644.26	-1.2
Total Vehicle Hours	2,571.80	2,708.45	-5.0	26,645.01	26,948.79	-1.1
Productivity	7.28	5.47	33.1	6.76	5.34	26.6
Revenue Vehicle Miles	35,074.1	36,964.9	-5.1	363,727.8	376,533.5	-3.4
Total Miles	37,492.4	39,488.5	-5.1	388,732.8	401,714.0	-3.2
Transbay Lynx Program						
Number of Weekdays	20	21	-4.8	210	212	-0.9
Total Passengers	14,173	11,861	19.5	132,820	100,306	32.4
Revenue Passengers	13,747	11,637	18.1	112,385	86,858	29.4
Weekday Total Passengers	14,173	11,861	19.5	132,820	100,306	32.4
Weekday Average Passengers	709	565	25.5	632	473	33.6
Vehicle Revenue Hours	1,025.68	1,067.24	-3.9	10,686.92	10,109.35	5.7
Total Vehicle Hours	1,118.68	1,164.89	-4.0	11,662.10	11,027.25	5.8
Productivity	13.82	11.11	24.4	12.43	9.92	25.3
Revenue Vehicle Miles	30,420.0	31,941.0	-4.8	318,896.0	296,956.9	7.4
Total Miles	32,118.0	33,723.9	-4.8	336,699.4	314,205.3	7.2

	Me	onth & Fiscal Y	lea	r- April 2023						
Cash Fares for Deposit	Мо	onthly System Total		CYTD		Dial-A-Ride	Tr	ansbay-Lynx	F	ixed Route
Cash Fare - Regular	\$	12,132.25	\$	106,275.25	\$	-	\$	4,211.75	\$	7,920.50
Cash Fare - Senior & Disabled	\$	3,467.25	\$	30,891.75	\$	782.50	\$	609.50	\$	2,075.25
Cash Fare - Transfers	\$	1,538.50	\$	11,471.00	\$	13.50	\$	11.50	\$	1,513.50
Cash Fare - Regional Paratransit	\$	336.00	\$	2,712.00	\$	336.00				
Cash Fare - Local Day Pass Sales	\$	2,007.50	\$	16,918.00			\$	15.00	\$	1,992.50
Total Estimated Cash (a)	\$	19,481.50	\$	168,268.00	\$	1,132.00	\$		\$	13,501.75
Over/(Short) Cash Count	\$	0.17	\$		\$	0.14	\$	(0.30)	\$	0.33
Bank Deposit Corrections	\$	49.42	\$	39.42					\$	49.42
Subtotal Cash Fare Deposit	\$	19,531.09	\$	168,318.13	\$	1,132.14	\$	4,847.45	\$	13,551.50
Prepaid Sales Deposit	Мо	onthly System Total		CYTD	Γ	Dial-A-Ride	Transbay-Lynx		F	ixed Route
Ticket Books	\$	500.00	\$	6,500.00	\$	500.00		ana ani ning na manana na ma		
Clipper Sales	\$	373.00	\$	4,600.00					\$	373.00
Lynx 31-Day Pass Sales	\$	1,730.00	\$	16,250.00			\$	1,730.00		
Lynx Stored Ride Pass Sales	\$	90.00	\$	1,300.00			\$	90.00		
Local 31-Day Pass Sales	\$	1,120.00	\$	10,120.00					\$	1,120.00
Local Stored Value Pass Sales	\$	- '	\$	- /						
Local Day Pass Sales (In-house)	\$	- '	\$	624.00						
Shopify	\$	28.00	\$	307.00		8.00		12.00	\$	8.00
Over payment	\$	0.01	\$	0.01	1			0.01		
Returned Check	\$	- '	\$	- /						
Refunds Issued from Ticket / Pass Sales	\$	- '	\$	(140.00)						
Subtotal Prepaid Sales Deposit	\$	3,841.01	\$	39,561.01	\$	508.00	\$	1,832.01	\$	1,501.00
Billings Issued	Monthly System Total			CYTD		Dial-A-Ride	Tr	ansbay-Lynx	F	ixed Route
	\$	- '	\$	- '						
CCC Nutrition Tickets	\$	86.00	\$	680.00	\$	86.00				
Lynx B1G1F	\$	- '	\$	2,170.00						
Wage Works	\$	870.00	\$	11,670.00			\$	830.00	\$	40.00
Capital Corridor Vouchers (Annually)	\$	- 1	\$	- /						
511 CC Lynx Promotion	\$	- /	\$	600.00						
City of Pinole	\$	- /	\$	- /						
511 CC Summer Youth Pass	\$	- '	\$	930.00						
John Swett 31 Day Passes	\$	-	\$	10,000.00						
John Swett 31 Day Passes WCCUSD (\$37.00 SBPP)		-	\$ \$	10,000.00 64,750.00						
	\$	- - 138.88							\$	138.88
WCCUSD (\$37.00 SBPP)	\$ \$	- 138.88 280.00	\$ \$	64,750.00					\$ \$	138.88 280.00
WCCUSD (\$37.00 SBPP) City of Hercules Parking Permit Program	\$ \$ \$		\$ \$	64,750.00 1,079.40					\$	280.00
WCCUSD (\$37.00 SBPP) City of Hercules Parking Permit Program HTC Parking Combos	\$ \$ \$		\$ \$ \$ \$	64,750.00 1,079.40 2,200.00			\$	54,112.35	\$	
WCCUSD (\$37.00 SBPP) City of Hercules Parking Permit Program HTC Parking Combos CCTA Summer Youth Pass	\$ \$ \$ \$ \$	280.00	\$ \$ \$ \$	64,750.00 1,079.40 2,200.00 894.93			\$	54,112.35	\$	280.00
WCCUSD (\$37.00 SBPP) City of Hercules Parking Permit Program HTC Parking Combos CCTA Summer Youth Pass Clipper	\$ \$ \$ \$ \$ \$ \$ \$ \$	280.00	\$ \$ \$ \$ \$ \$ \$ \$ \$ \$ \$ \$	64,750.00 1,079.40 2,200.00 894.93 618,502.19	and a second and the second second and the second		\$	54,112.35	\$	280.00
WCCUSD (\$37.00 SBPP) City of Hercules Parking Permit Program HTC Parking Combos CCTA Summer Youth Pass Clipper CCC Health Services Clipper Start - MTC	\$ \$ \$ \$ \$ \$ \$ \$ \$ \$	280.00 - 76,896.22 -	\$ \$ \$ \$ \$ \$ \$ \$ \$ \$ \$ \$	64,750.00 1,079.40 2,200.00 894.93 618,502.19 1,400.00			\$	54,112.35	\$ \$	280.00 22,783.87
WCCUSD (\$37.00 SBPP) City of Hercules Parking Permit Program HTC Parking Combos CCTA Summer Youth Pass Clipper CCC Health Services	\$ \$ \$ \$ \$ \$ \$	280.00 - 76,896.22 - 94.20 -	\$ \$ \$ \$ \$ \$ \$ \$ \$	64,750.00 1,079.40 2,200.00 894.93 618,502.19 1,400.00 240.64	\$	86.00	\$		\$ \$	280.00 22,783.87

Total Passenaer Revenue Last Year	Monthly System Total			CYTD
Total Passenger Revenue Last Year	\$	92,231.19	\$	915,443.90

WestCAT Monthly Passenger & Auxiliary Revenue Reconcilation

Preventable Accidents per Miles Driven in 12 Month Period

April-23

_	Miles	Accidents	Frequency 12 Month Period			
FR	1,372,083	9	152,454			
DAR	142,213	1	142,213			

FR=Fixed Route, Martinez Link, Transbay, & Express DAR=Dial-A-Ride

Г		Non-Prev	entable	Preventable						
Г	ľ	Month	F	YTD	Mo	D				
Г	Current	Last Year	Current	Last Year	Current	Last Year	Current	Last Year		
FR	2	0	6	8	0	0	7	6		
DAR	0	0	0	4	0	0	0	1		



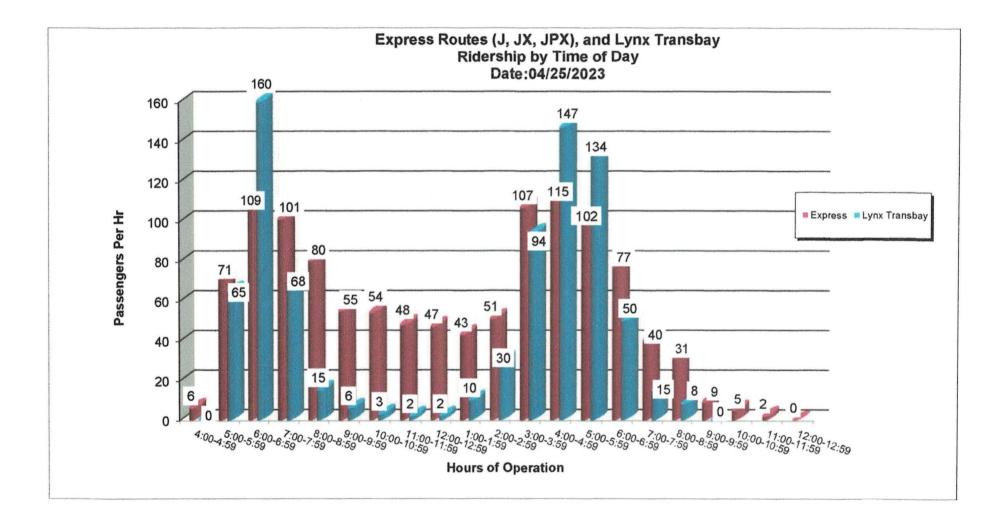
Passenger & Productivity Statistical Report

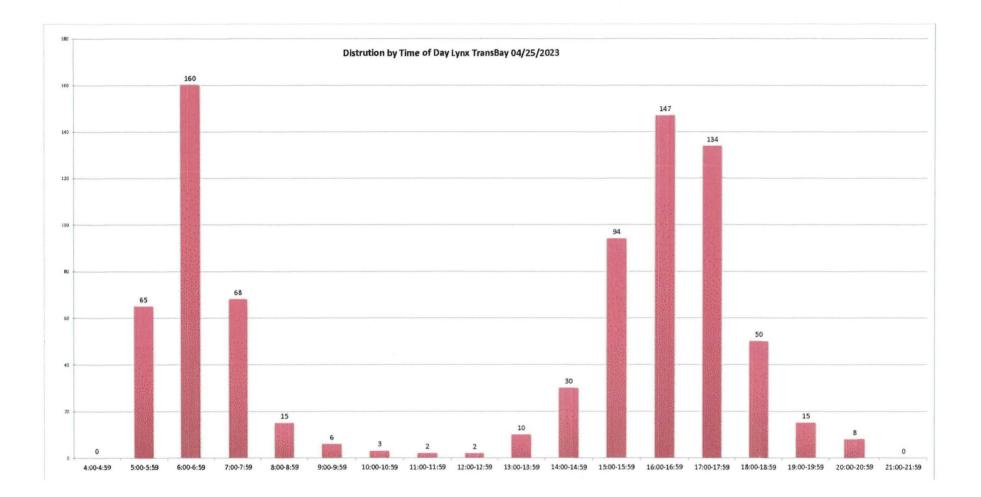
April, FY 22/23

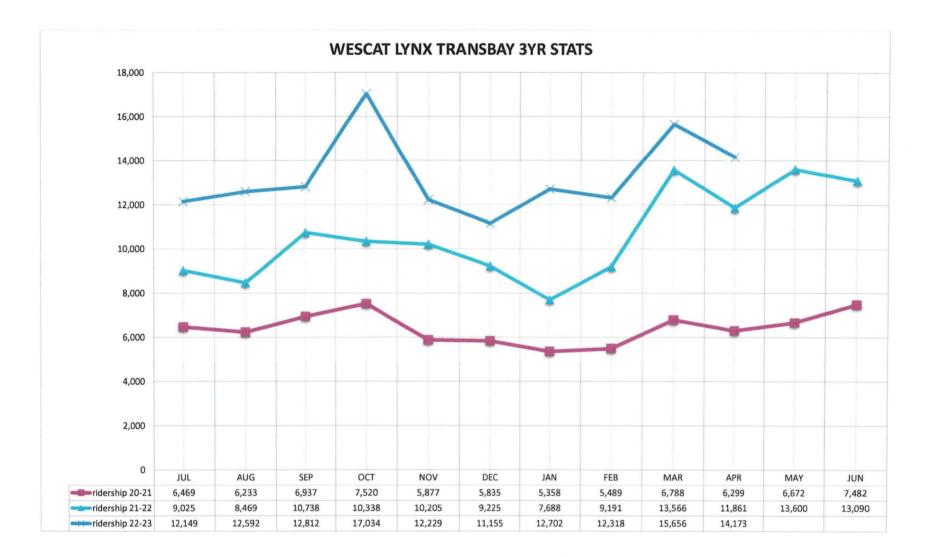
System

All Routes

Route by			Passen	gers			Passengers Per Revenue Hour					
Day Type &	April			Fiscal	Year To D	ate	April			Fiscal Year To Date		
System	FY 21/22	FY 22/23	% Change	FY 21/22	FY 22/23	% Change	FY 21/22	FY 22/23	% Change	FY 21/22	FY 22/23	% Change
Route 10 Weekday	1,641	1,736	5.8	14,402	18,832	30.8	6.0	6.6	10.4	5.5	6.9	25.0
Route 11 Weekday	2,098	2,927	39.5	23,339	29,124	24.8	6.0	8.8	48.1	6.7	8.5	27.2
Route 11 Saturday	267	274	2.6	2,112	2,604	23.3	4.4	4.5	2.6	3.8	4.4	15.5
Route 11 Total	2,365	3,201	35.3	25,451	31,728	24.7	5.7	8.2	42.4	6.3	7.9	25.6
Route 12 Weekday	1,731	1,766	2.0	13,807	18,386	33.2	6.6	7.0	6.5	5.3	7.0	31.9
Route 15 Weekday	1,009	1,104	9.4	8,801	11,583	31.6	5.7	6.5	15.3	4.6	6.5	42.1
Route 16 Weekday	2,888	4,011	38.9	32,468	36,083	11.1	4.9	7.2	46.8	5.5	6.2	13.1
Route 19 Saturday	267	276	3.4	2,025	2,574	27.1	4.1	4.3	5.0	3.4	4.1	20.3
Route 30Z Weekday	1,084	1,108	2.2	7,953	11,083	39.4	4.1	4.3	6.1	2.9	4.2	43.4
Route C3 Weekday	3,106	4,596	48.0	32,006	40,958	28.0	5.9	9,4	59.1	6.1	8.0	31.4
Route DAR Weekday	1,480	1,323	-10.6	13,841	13,928	0.6	1.8	2.0	13.2	1.8	1.9	5.9
Route DAR Saturday	178	170	-4.5	1,793	1,761	-1.8	1.9	2.5	34.6	2.2	2.2	-0.2
Route DAR Total	1,658	1,493	-10.0	15,634	15,689	0.4	1.8	2.0	15.2	1.9	2.0	5.2
Route J Weekday	9,615	12,573	30.8	91,081	120,674	32.5	7.9	10.9	37.5	7.7	10.1	29.9
Route J Saturday	1,405	2,057	46.4	12,364	17,551	42.0	8.4	12.2	45.9	8.0	10.6	33.1
Route J Sunday	924	1,599	73.1	9,933	12,975	30.6	6.9	9.5	38.7	6.2	8.1	32.3
Route J Total	11,944	16,229	35.9	113,378	151,200	33.4	7.9	10.9	38.2	7.6	9.9	30.6
Route JPX Weekday	6,825	8,018	17.5	63,821	77,998	22.2	10.9	13.3	22.4	10.3	12.6	22.2
Route LYNX Weekday	11,861	14,173	19.5	100,306	132,820	32.4	11.1	13.8	24.3	9.9	12.4	25.3
Total System-Wide	46,379	57,711	24.4	430,052	548,934	27.6	6.9	9.2	32.9	6.6	8.4	27.2



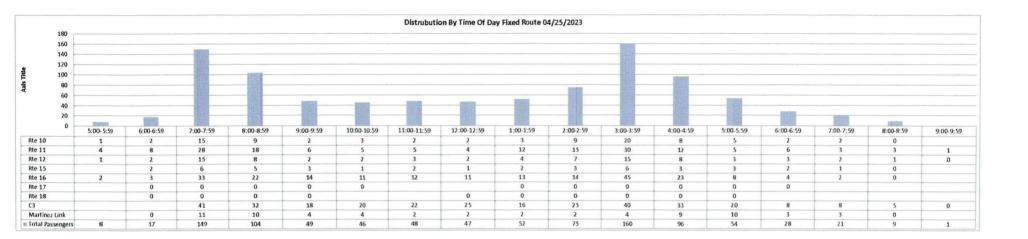




Distrubution by Time of Day - Fixed Route

Date: 4/25/2023

	5:00-5:59	6:00-6:59	7:00-7:59	8:00-8:59	9:00-9:59	10:00-10:59	11:00-11:59	12:00-12:59	1:00-1:59	2:00-2:59	3:00-3:59	4:00-4:59	5:00-5:59	6:00-6:59	7:00-7:59	8:00-8:59	9:00-9:59
Rte 10	11	2	15	9	2	3	2	2	3	9	20	8	5	2	2	0	
Rte 11	4	8	28	18	6	5	5	4	12	15	30	12	5	6	3	3	1
Rte 12	1	2	15	8	2	2	3	2	4	7	15	8	3	3	2	1	0
tte 15		2	6	5	3	1	2	1	2	3	6	3	3	2	1	0	
tte 16	2	3	33	22	14	11	12	11	13	14	45	23	8	4	2	0	
Rte 17		0	0	0	0	0			0	0	0	0	0	0			
te 18		0	0	0	0	9		0	0	0	0	0	0				
23			41	32	18	20	22	25	16	25	40	33	20	8	8	5	0
Martinez Link		0	11	10	4	4	2	2	2	2	4	9	10	3	3	0	
Total Passengers	8	17	149	104	49	46	48	47	52	75	160	96	54	28	21	9	1
			Total Route	10	85												
			Total Route Total Route	e 11 e 12	85 165 78 40												
			Total Route	2 11 2 12 2 15 2 16	165 78												
			Total Route Total Route Total Route Total Route	2 11 2 12 2 15 2 16 2 17	165 78 40 217												
			Total Route Total Route Total Route Total Route Total Route	2 11 2 12 2 15 2 16 2 17	165 78 40 217 0												
			Total Route Total Route Total Route Total Route Total Route Total Route	e 11 e 12 e 15 e 16 e 17 e 18	165 78 40 217 0 0												

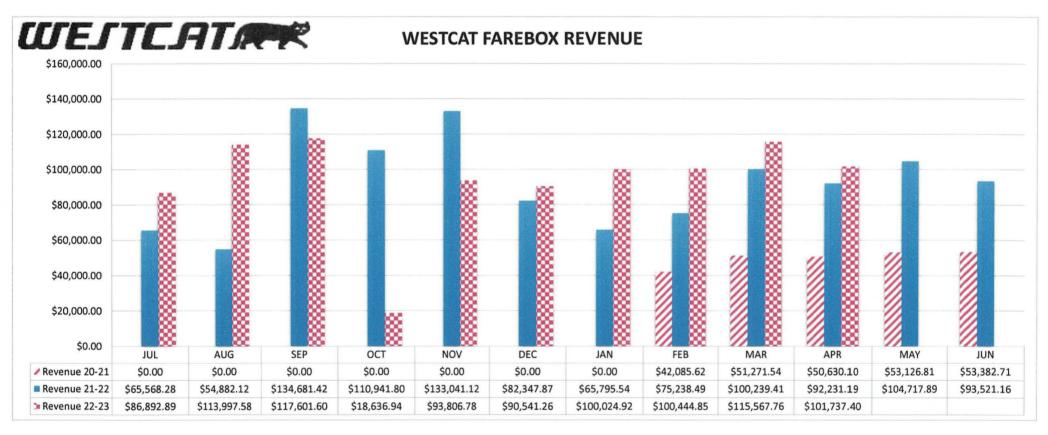


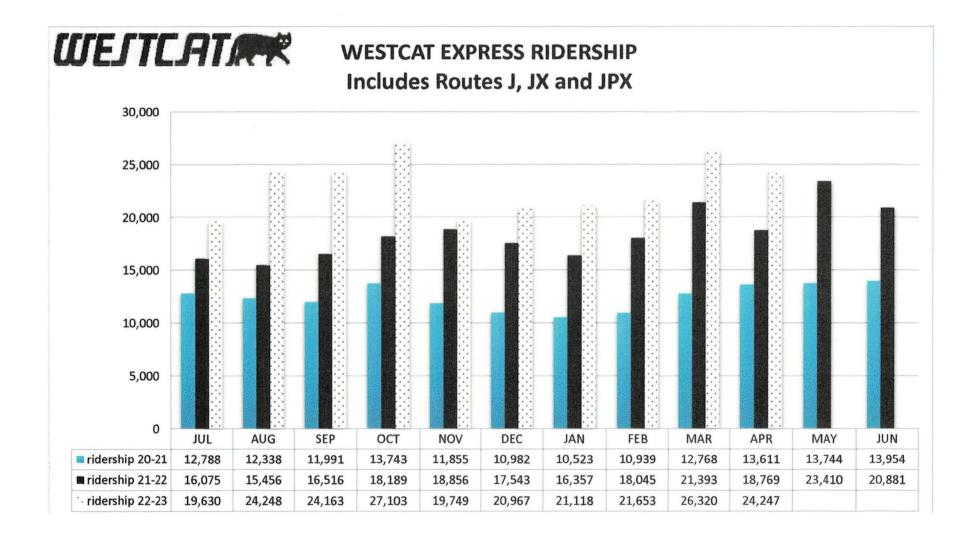
Distrubution by Time of Day - WestCAT Express

Date: 4/25/2023

	4:00-4:59	5:00-5:59	6:00-6:59	7:00-7:59	8:00-8:59	9:00-9:59	10:00-10:59	11:00-11:59	12:00-12:59	13:00-13:59	14:00-14:59	15:00-15:59	16:00-16:59	17:00-17:59	18:00-18:59	19:00-19:59	20:00-20:59
JX		0	0	0	0							0	0	0	0	0	
JPX		31	47	44	15	17	17	20	17	18	22	40	50	40	29	15	11
J	6	40	62	57	65	38	37	28	30	25	29	67	65	62	48	25	20
Total Passengers	6	71	109	101	80	55	54	48	47	43	51	107	115	102	77	40	31
JPX		and the second second															
1	9	5	2	0													
J	9	5	2 2	0]												
J	9 9	5	2 2	0													
J	9 9	5	2 2		0												
J	9	5		0	0 433												
J Total Passengers	9	5		0 V	0 433 720												

Distrubution by Tim	e of Day -Lynx	Transbay															
Date:	4/25/2023																
	4:00-4:59	5:00-5:59	6:00-6:59	7:00-7:59	8:00-8:59	9:00-9:59	10:00-10:59	11:00-11:59	12:00-12:59	13:00-13:59	14:00-14:59	15:00-15:59	16:00-16:59	17:00-17:59	18:00-18:59	19:00-19:59	20:00-20:59
TransBay LYNX	4.00-4.55	65	160	68	15	6	3	2	2	10	30	94	147	134	50	15	20:00-20:59
Total Passengers	0	65	160	68	15	6	3	2	2	10	30	94	147	134	50	15	8
TransBay LYNX Total Passengers	21:00-21:59 0 0																
			Total Lynx		809			1									





AGENDA ITEM 1.3b

Monthly Management Report Summary

May, FY 22/23

System & Program Summary

	May FY 22/23	May FY 21/22	% Change	Year-To-Date FY 22/23	Year-To-Date FY 21/22	% Change
System Total		1		L	e	
Total Passengers	64,336	54,373	18.3	613,270	484,425	26.6
Revenue Passengers	56,484	48,502	16.5	477,442	386,789	23.4
Weekday Total Passengers	60,383	51,117	18.1	571,852	452,942	26.3
Saturday Total Passengers	2,158	1,742	23.9	26,648	20,036	33.0
Sunday Total Passengers	1,795	1,514	18.6	14,770	11,447	29.0
Weekday Average Passengers	2,745	2,434	12.8	2,444	1,944	25.7
Saturday Average Passengers	540	436	23.9	503	401	25.4
Sunday Average Passengers	359	252	42.5	279	212	31.6
Vehicle Revenue Hours	6,977.34	6,776.05	3.0	72,496.98	72,041.39	0.6
Total Vehicle Hours	7,423.95	7,197.40	3.1	77,038.77	76,557.36	0.6
Revenue Vehicle Miles	117,232.3	113,120.5	3.6	1,221,634.8	1,188,165.7	2.8
Total Miles	138,633.0	134,246.0	3.3	1,431,469.5	1,414,779.9	1.2
Dial-A-Ride Program				•		
Number of Weekdays	22	21	4.8	229	231	-0.9
Number of Saturdays	4	4	0.0	53	50	6.0
Total Passengers	1,606	1,782	-9.9	17,295	17,416	-0.7
Revenue Passengers	1,513	1,712	-11.6	14,669	15,097	-2.8
Weekday Total Passengers	1,462	1,623	-9.9	15,390	15,464	-0.5
Saturday Total Passengers	144	159	-9.4	1,905	1,952	-2.4
Weekday Average Passengers	66	77	-14.3	67	67	0.0
Saturday Average Passengers	36	40	-10.0	36	39	-7.7
Vehicle Revenue Hours	794.42	932.42	-14.8	8,781.06	9,305.46	-5.6
Total Vehicle Hours	831.95	973.58	-14.5	9,259.68	9,880.86	-6.3
Productivity	2.02	1.91	5.8	1.97	1.87	5.3
Revenue Vehicle Miles	8,070.4	10,058.0	-19.8	93,197.1	93,164.3	0.0
Total Miles	9,036.9	11,160.5	-19.0	104,190.4	105,223.7	-1.0
Express Routes Program		ne en e				
Number of Weekdays	22	21	4.8	230	231	-0.4
Number of Saturdays	4	4	0.0	53	50	6.0
Number of Sundays	5	6	-16.7	53	54	-1.9
Total Passengers	27,386	23,410	17.0	256,584	200,609	27.9
Revenue Passengers	24,524	20,847	17.6	202,812	162,900	24.5
Weekday Total Passengers	24,067	20,790	15.8	222,739	175,692	26.8
Saturday Total Passengers	1,524	1,106	37.8	19,075	13,470	41.6
Sunday Total Passengers	1,795	1,514	18.6	14,770	11,447	29.0
Weekday Average Passengers	1,094	990	10.5	968	761	27.2
Saturday Average Passengers	381	277	37.5	360	269	33.8
Sunday Average Passengers	359	252	42.5	279	212	31.6
Vehicle Revenue Hours	2,372.04	2,202.48	7.7	23,878.49	23,341.17	2.3
Total Vehicle Hours	2,534.90	2,347.58	8.0	25,414.88	24,824.22	2.4
Productivity	11.55	10.63	8.7	10.75	8.59	25.1
Revenue Vehicle Miles	37,546.2	34,406.1	9.1	374,198.1	352,854.6	6.0
Total Miles	40,849.7	37,010.9	10.4	402,351.6	379,549.4	6.0

Monthly Management Report Summary



System & Program Summary

May, FY 22/23

	May FY 22/23	May FY 21/22	% Change	Year-To-Date FY 22/23	Year-To-Date FY 21/22	% Change
Local Fixed Routes Program						
Number of Weekdays	22	21	4.8	231	231	0.0
Number of Saturdays	4	4	0.0	53	50	6.0
Total Passengers	20,446	15,581	31.2	191,673	152,494	25.7
Revenue Passengers	16,169	12,558	28.8	133,298	108,549	22.8
Weekday Total Passengers	19,956	15,104	32.1	186,005	147,880	25.8
Saturday Total Passengers	490	477	2.7	5,668	4,614	22.8
Weekday Average Passengers	907	719	26.1	805	640	25.8
Saturday Average Passengers	123	119	3.4	107	92	16.3
Vehicle Revenue Hours	2,676.68	2,576.22	3.9	28,016.31	28,220.48	-0.7
Total Vehicle Hours	2,820.60	2,713.66	3.9	29,465.61	29,662.45	-0.7
Productivity	7.64	6.05	26.3	6.84	5.40	26.7
Revenue Vehicle Miles	38,153.7	36,715.3	3.9	401,881.5	413,248.9	-2.8
Total Miles	40,877.2	39,317.4	4.0	429,610.0	441,031.5	-2.6
Transbay Lynx Program						
Number of Weekdays	22	21	4.8	232	233	-0.4
Total Passengers	14,898	13,600	9.5	147,718	113,906	29.7
Revenue Passengers	14,278	13,385	6.7	126,663	100,243	26.4
Weekday Total Passengers	14,898	13,600	9.5	147,718	113,906	29.7
Weekday Average Passengers	677	648	4.5	637	489	30.3
Vehicle Revenue Hours	1,134.20	1,064.93	6.5	11,821.12	11,174.28	5.8
Total Vehicle Hours	1,236.50	1,162.58	6.4	12,898.60	12,189.83	5.8
Productivity	13.14	12.77	2.9	12.50	10.19	22.7
Revenue Vehicle Miles	33,462.0	31,941.0	4.8	352,358.0	328,897.9	7.1
Total Miles	35,329.8	33,723.9	4.8	372,029.2	347,929.2	6.9

	Mo	onth & Fiscal	Yea	r- May 2023						
Cash Fares for Deposit	Mo	nthly System Total		CYTD	1	Dial-A-Ride	Tr	ansbay-Lynx	Fi	xed Route
Cash Fare - Regular	\$	13,742.75	\$	120,018.00	\$	-	\$	4,564.00	\$	9,178.75
Cash Fare - Senior & Disabled	\$	3,596.75	\$	34,488.50	\$	846.25	\$	634.00	\$	2,116.50
Cash Fare - Transfers	\$	1,454.00	\$	12,925.00	\$	12.50	\$	29.50	\$	1,412.00
Cash Fare - Regional Paratransit	\$	270.00	\$	2,982.00	\$	270.00				
Cash Fare - Local Day Pass Sales	\$	2,170.50	\$	19,088.50			\$	11.00	\$	2,159.50
Total Estimated Cash (a)	\$	21,234.00	\$	189,502.00	\$	1,128.75	\$	5,238.50	\$	14,866.75
Over/(Short) Cash Count	\$	0.35	\$	11.06	\$	0.17	\$	0.34	\$	(0.16)
Bank Deposit Corrections	\$	_	\$	39.42						
Subtotal Cash Fare Deposit	\$	21,234.35	\$	189,552.48	\$	1,128.92	\$	5,238.84	\$	14,866.59
Prepaid Sales Deposit	Mo	nthly System Total		CYTD		Dial-A-Ride	Tr	ansbay-Lynx	Fi	ixed Route
Ticket Books	\$	930.00	\$	7,430.00	\$	930.00				
Clipper Sales	\$	290.00	\$	4,890.00					\$	290.00
Lynx 31-Day Pass Sales	\$	1,540.00	\$	17,790.00			\$	1,540.00		
Lynx Stored Ride Pass Sales	\$	100.00	Ś	1,400.00			\$	100.00		
Local 31-Day Pass Sales	\$	1,080.00	\$	11,200.00					\$	1,080.00
Local Stored Value Pass Sales	\$	-	\$	-						
Local Day Pass Sales (In-house)	\$	336.00	\$	960.00					\$	336.00
Shopify	\$	27.00	\$	334.00		5.00		10.00	\$	12.00
Over payment	\$	-	\$	0.01						
Returned Checks	\$	-	\$	-						
Refunds Issued from Ticket / Pass Sales	\$	-	\$	(140.00)						
Subtotal Prepaid Sales Deposit	\$	4,303.00	\$	43,864.01	\$	935.00	\$	1,650.00	Ś	1,718.00
Billings Issued		nthly System Total		СҮТД	-	Dial-A-Ride		ansbay-Lynx		ixed Route
	\$	-	\$							
CCC Nutrition Tickets	\$	107.00	\$	787.00	\$	107.00				
Lynx B1G1F	\$	280.00	\$	2,450.00	ľ	107.00	\$	280.00		
Wage Works	\$	830.00	\$	12,500.00			\$	760.00	\$	70.00
Capital Corridor Vouchers (Annually)	\$	-	\$	-			Ŷ	100.00	Ŷ	10.00
511 CC Lynx Promotion	\$	_	\$	600.00						
City of Pinole	\$		\$	-						
511 CC Summer Youth Pass	\$	_	¢	930.00						
John Swett 31 Day Passes	\$	_	Ś	10,000.00						
WCCUSD (\$37.00 SBPP)	\$	14,800.00	ć	79,550.00					\$	14,800.00
City of Hercules Parking Permit Program		196.63	l c						\$	196.63
HTC Parking Combos	\$	240.00	e l	1,276.03					ş Ş	240.00
CCTA Summer Youth Pass	\$	240.00	Ş	2,440.00					Ş	240.00
and any the statement of presence of state	\$	-	\$	894.93			ć	44 074 62	ć	26 161 25
Clipper	\$	70,232.88	\$	688,735.07			\$	44,071.63	\$	26,161.25
CCC Health Services	\$	-	\$	1,400.00						
Clipper Start - MTC	\$	-	\$	240.64						
Pass 2 Class Program	\$	-	\$	28,000.00		407.00	L é	AF 444 CO		41 467 00
Subtotal Billings	\$	86,686.51	\$	829,803.67	\$	107.00	\$	45,111.63	\$	41,467.88
Total Passenger Revenue	\$	112,223.86	\$	1,063,220.16	\$	2,170.92	Ş	52,000.47	\$	58,052.47

WestCAT Monthly Passenger & Auxiliary Revenue Reconcilation

	Mo	onthly System Total	CYTD
Total Passenger Revenue Last Year	\$	104,717.89	\$ 1,020,161.79

Preventable Accidents per Miles Driven in 12 Month Period

May-23

	Miles	Accidents	Frequency 12 Month Period
FR	1,379,514	9	153,279
DAR	140,686	0	140,686

FR=Fixed Route, Martinez Link, Transbay, & Express DAR=Dial-A-Ride

Г		Non-Prev	entable			Prever	ntable	A A A A A A A A A A A A A A A A A A A
Г	Ν	Aonth	F	YTD	Мо	nth	FY	TD
Г	Current	Last Year						
FR	1	2	7	10	0	0	7	6
DAR	1	0	1	4	0	1	0	2



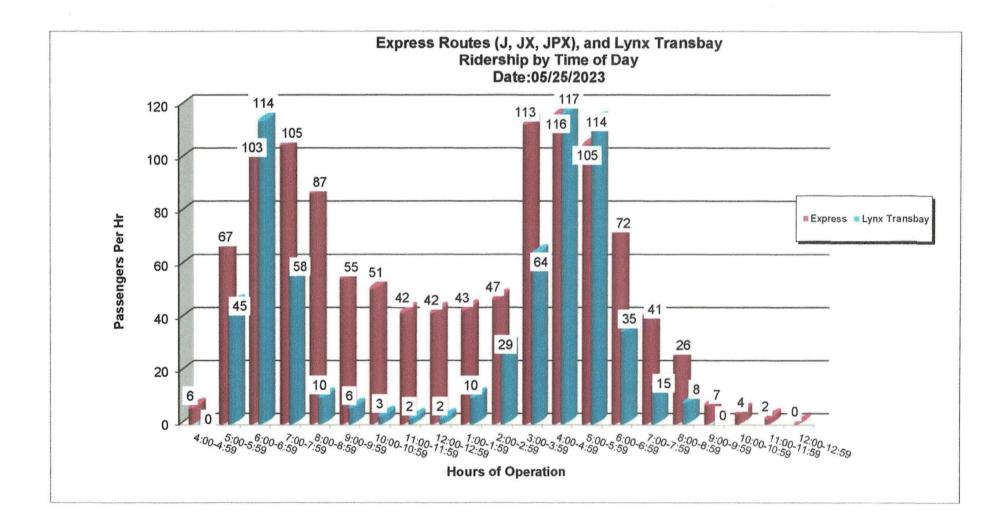
Passenger & Productivity Statistical Report

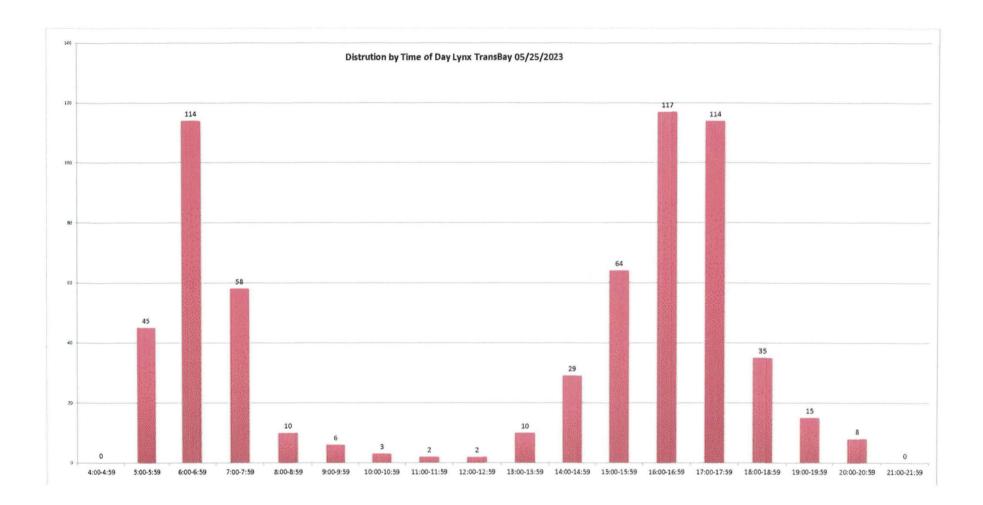
May, FY 22/23

System

All Routes

Route by			Passer	ngers				Pass	engers Per	Revenue Ho	ur	
Day Type &	NE VERY CONTRACTOR OF A CONTRACTOR	May		Fisca	Year To Da	ate		May	Column and Annual Street Columns	Fiscal	Year To D	ate
System	FY 21/22	FY 22/23	% Change	FY 21/22	FY 22/23	% Change	FY 21/22	FY 22/23	% Change	FY 21/22	FY 22/23	% Change
Route 10 Weekday	1,897	2,356	24.2	16,299	21,188	30.0	6.6	7.9	18.7	5.7	7.0	24.2
Route 11 Weekday	2,360	3,383	43.3	25,699	32,507	26.5	6.8	9.2	36.4	6.7	8.6	28.1
Route 11 Saturday	243	253	4.1	2,355	2,857	21.3	5.0	5.3	4.4	3.9	4.5	14.3
Route 11 Total	2,603	3,636	39.7	28,054	35,364	26.1	6.6	8.8	33.8	6.3	8.0	26.4
Route 12 Weekday	1,945	2,235	14.9	15,752	20,621	30.9	7.1	7.8	9.4	5.5	7.0	29.2
Route 15 Weekday	1,069	1,115	4.3	9,870	12,698	28.7	6.0	6.0	-0.5	4.7	6.5	37.4
Route 16 Weekday	3,317	4,922	48.4	35,785	41,005	14.6	5.6	8.0	43.4	5.5	6.4	16.0
Route 19 Saturday	234	237	1.3	2,259	2,811	24.4	4.5	4.6	1.8	3.5	4.1	18.3
Route 30Z Weekday	1,145	1,153	0.7	9,098	12,236	34.5	4.2	4.1	-4.0	3.1	4.2	37.4
Route C3 Weekday	3,371	4,792	42.2	35,377	45,750	29.3	6.4	8.9	38.5	6.1	8.1	32.1
Route DAR Weekday	1,623	1,462	-9.9	15,464	15,390	-0.5	1.9	2.0	4.9	1.8	1.9	5.7
Route DAR Saturday	159	144	-9.4	1,952	1,905	-2.4	2.0	2.3	16.8	2.2	2.2	1.1
Route DAR Total	1,782	1,606	-9.9	17,416	17,295	-0.7	1.9	2.0	5.8	1.9	2.0	5.2
Route J Weekday	11,780	14,564	23.6	102,861	135,238	31.5	9.5	11.3	18.8	7.9	10.2	28.6
Route J Saturday	1,106	1,524	37.8	13,470	19,075	41.6	8.2	11.3	37.6	8.0	10.7	33.4
Route J Sunday	1,514	1,795	18.6	11,447	14,770	29.0	7.5	11.0	46.4	6.3	8.4	33.4
Route J Total	14,400	17,883	24.2	127,778	169,083	32.3	9.2	11.3	23.2	7.7	10.0	29.7
Route JPX Weekday	9,010	9,083	0.8	72,831	87,081	19.6	14.3	13.7	-4.0	10.7	12.7	19.0
Route JX Weekday		420			420	u		3.4			2.4	
Route LYNX Weekday	13,600	14,898	9.5	113,906	147,718	29.7	12.8	13.1	2.9	10.2	12.5	22.6
Total System-Wide	54,373	64,336	18.3	484,425	613,270	26.6	8.0	9.2	14.9	6.7	8.5	25,8





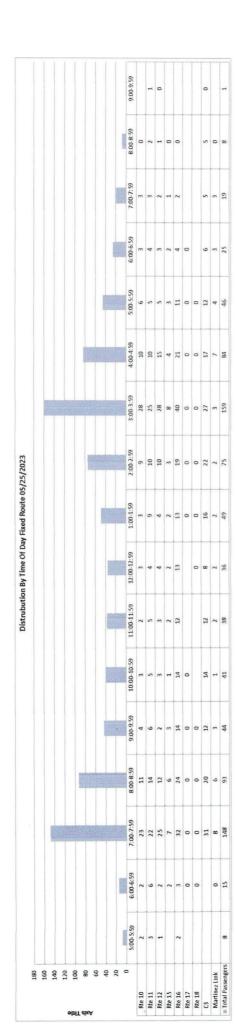


Distrubution by Time of Day - Fixed Route

Date: 5/25/2023

	5:00-5:59	6:00-6:59	7:00-7:59	8:00-8:59	9:00-9:59	10:00-10:59	11:00-11:59	12:00-12:59	1:00-1:59	2:00-2:59	3:00-3:59	4:00-4:59	5:00-5:59	6:00-6:59	7:00-7:59	8:00-8:59	9:00-9:59
tte 10	2	2	23	11	4	3	2	3	3	9	28	10	6	3	3	0	
te 11	3	6	22	14	6	5	5	4	9	10	25	10	5	4	3	2	1
Rte 12	1	2	25	12	2	3	3	4	4	10	28	15	5	3	2	1	0
Rte 15		2	7	6	3	1	2	2	2	3	8	4	3	2	1	0	
Rte 16	2	3	32	24	14	14	12	13	13	19	40	21	11	4	2	0	
Rte 17		0	0	0	0	0	and the second second second		0	0	0	0	0	0			
Rte 18		0	0	0	0	and the		0	0	0	0	0	0				
C3			31	20	12	14	12	8	16	22	27	17	12	6	5	5	0
Martinez Link		0	8	6	3	1	2	2	2	2	3	7	4	3	3	0	
Total Passengers	8	15	148	93	44	41	38	36	49	75	159	84	46	25	19	8	1
			Total Route	10	112												
			Total Route Total Route Total Route Total Route	e 12 e 15 e 16	134 120 46 224												
			Total Route Total Route	e 12 e 15 e 16 e 17	120 46												
			Total Route Total Route Total Route Total Route Total Route	e 12 e 15 e 16 e 17 e 18	120 46 224 0 0												

.

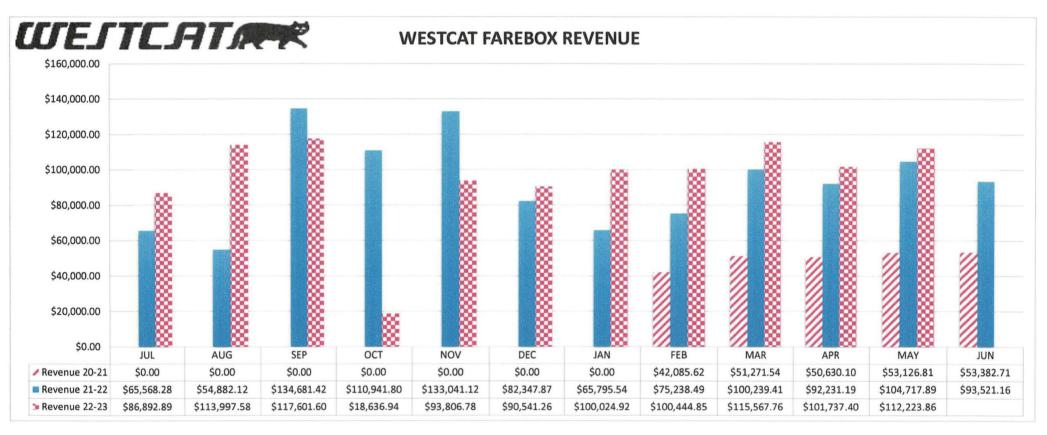


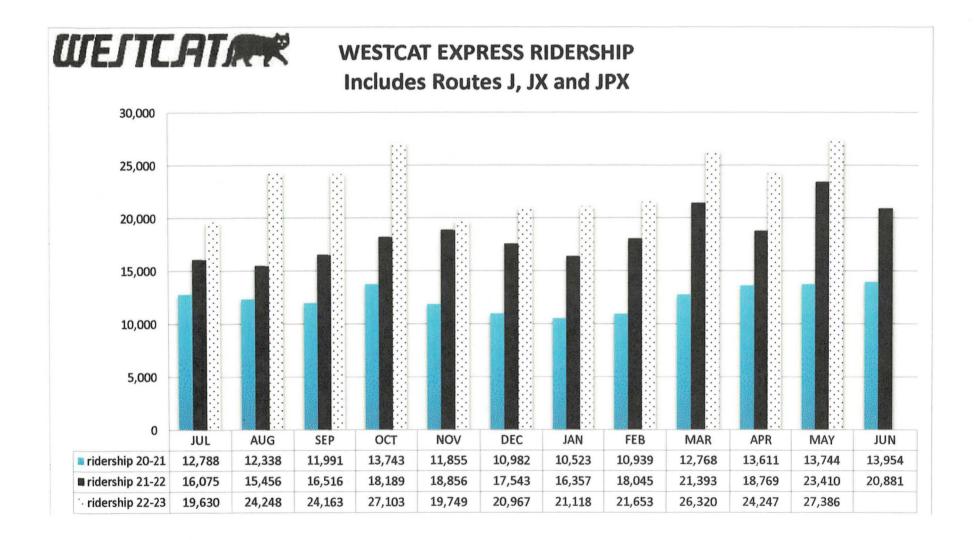
Distrubution by Time of Day - WestCAT Express

Date: 5/25/2023

	4:00-4:59	5:00-5:59	6:00-6:59	7:00-7:59	8:00-8:59	9:00-9:59	10:00-10:59	11:00-11:59	12:00-12:59	13:00-13:59	14:00-14:59	15:00-15:59	16:00-16:59	17:00-17:59	18:00-18:59	19:00-19:59	20:00-20:59
JX		2	8	10	12							15	17	16	6	4	and the statements
JPX		30	43	42	15	18	16	17	17	18	22	37	45	37	29	15	11
J	6	35	52	53	60	37	35	25	25	25	25	61	54	52	37	22	15
Total Passengers	6	67	103	105	87	55	51	42	42	43	47	113	116	105	72	41	26
JX																	
JX	Tree of the second	100 100	a come a														
JX JPX																	
	7	4	2	0													
JPX J	7 7 7	4	2 2 2	0													
	7 7 7	4]												
JPX J	7 7 7	4	2		90												
JPX J	7	4	2	0	90 412												
JPX J	7 7 7	4	2	0 JX													

Distrubution by Tim	e of Day -Lynx	Transbay															
Date:	5/25/2023																
	4:00-4:59	5:00-5:59	6:00-6:59	7:00-7:59	8:00-8:59	9:00-9:59	10:00-10:59	11:00-11:59	12:00-12:59	13:00-13:59	14:00-14:59	15:00-15:59	16:00-16:59	17:00-17:59	18:00-18:59	19:00-19:59	20:00-20:59
TransBay LYNX	0	45	114	58	10	6	3	2	2	10	29	64	117	114	35	15	8
Total Passengers	0	45	114	58	10	6	3	2	2	10	29	64	117	114	35	15	8
TransBay LYNX Total Passengers	21:00-21:59 0 0]															
			Total Lynx		632				~~~~~			Process 441015 August 1000					







AUGUST 2023 UPDATES



NATIONAL NIGHT OUT IN HERCULES

Once again, staff members from WestCAT and MV had a blast attending National Night Out. Our table was filled with information about our services, new promotions, goodies, and games. MV staff used the opportunity to focus on recruiting drivers. Passing out flyers that go directly to the hiring page along with gathering contacts for interviews and answering any questions candidates may have.

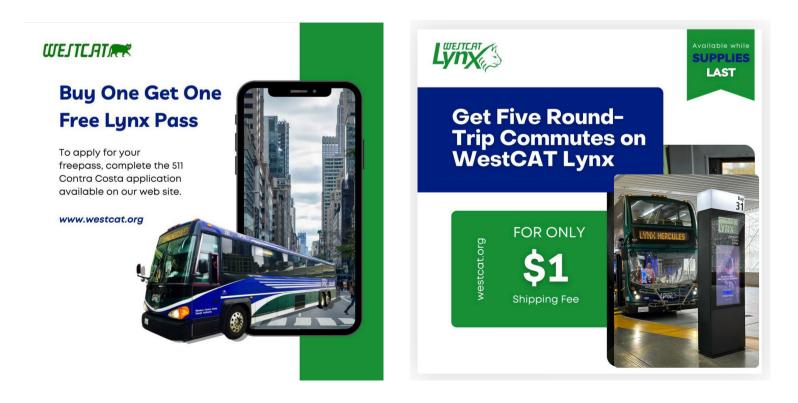


The Pass 2 Class Program is Back! -



511 Contra Costa is now accepting applications for the Pass 2 Class program for the new school year. This program provides 2 FREE Monthly Bus Passes for students in grades 1 -12. Students can choose between WestCAT, AC Transit, Tri-Delta Transit, and County Connection. For more information or to apply, parents or guardians must visit www.pass2class.org

Ongoing Lynx Promos sponsored by 511 Contra Costa -



WESTCAT'S BACK TO SCHOOL SUPPLY DRIVE!

July 31 - August 11

REQUESTED ITEMS

New Backpacks, 2 Pocket Folders, 2 inch Binders, Composition Books, Spiral Notebooks, Glue Sticks, #2 Pencils, Highlighters, Crayons, Binder Paper, Pens, Anti-bacterial Gel, (CASH is also accepted)

Drop off your donations to the WestCAT Adminstrative Office

601 Walter Ave. Pinole, CA 94564

donations go to support kids in the Vestern Conttra Costa Unified School

Agenda Item 2.1

Staff Report – Clipper START Pilot Extension and Adjustment of Fare Discount from 20% to 50%

In October 2020, the Board approved participation in the Clipper START pilot program. This one-year pilot program was launched on January 25, 2021, to provide a 20% discount off the Clipper single-ride fare for eligible low-income adults, who earn under 200 percent of the federal poverty level as part of the regional Clipper START program. In September 2021, due to the COVID-19 pandemic and its impact on transit ridership, an 18-month extension of the pilot was initiated until June 30, 2023. The Metropolitan Transportation Commission (MTC) has been administering the Clipper START program and providing funding during the pilot period to offset some of the fare revenue losses.

MTC conducted an evaluation for the initial Clipper START pilot period to assess program delivery and impacts on advancing equity. Although Clipper START usage has been growing at a faster rate than overall transit ridership across the region, several strategies were identified to improve the effectiveness of the program and increase participation. MTC approved extending the pilot for another two (2) years until June 30, 2025, in order to implement and assess these strategies.

While many of the strategies are related to marketing, outreach, and enrollment, one is to provide a more consistent discount across operators. Currently, most operators—including WCCTA — offer a 20% discount, half of which is reimbursed by MTC. However, several other operators elected to offer a 50% discount and assumed responsibility for the additional lost fare revenue above the base 20% discount. To incentivize participation and consistency, MTC is proposing to increase its contribution and reimburse up to half of the 50% discount.

Given the interconnected fare structures of the East Bay operators, staff met with the other three East Bay operators (County Connection, Tri Delta, and LAVTA) and agreed to move forward with a 50% discount. This would align the Clipper START discount with those currently offered to seniors and persons with disabilities. BART has indicated that they plan to increase their discount to 50% as well.

Despite extensive outreach about the program by MTC, utilization has been low to date. MTC will continue to provide compensation to agencies participating in the program to fund part of the foregone revenue. Our current financial impact over the life of the pilot to date has been approximately \$750. Even with the increased discount and an increase in program utilization, we would not expect the financial impact to be significant. To date (Jan 2021 – June 2023) 3,484 trips have been made on WCCTA using Clipper START and MTC has reimbursed approximately \$750. Of the original \$47,175 budget allocated to WCCTA, \$46,445 remains.

MTC is also proposing a change to the Clipper START subsidy approach and will be providing a one-time upfront payment to transit operators based on anticipated fare revenue losses over the entire two-year extension as opposed to quarterly reimbursement payments. This will include a guaranteed minimum of \$15,000 per operator, an estimated percentage for anticipated increased usage, and a buffer to offset any underestimations. MTC and transit operator staff will be working to finalize the exact formulas and amounts in the coming months.

Staff Recommendation: Approve the change to the Clipper START pilot discount from 20% to 50%.

Agenda Item 2.2

Staff Report on Current Funding Sources and Service Hours

As we start the discussion with the Board on potential service level changes and how we deliver service within our community staff wanted to bring an item to the Board to highlight some of the restrictions that are in place on funding that we currently receive.

This initial conversation will inform a future Board discussion on actual approaches to service changes that may be implemented in the upcoming months and years.

Revenues – The funding sources below have limitations on how they may be used.

- <u>Measure J Express Bus Funds</u>- current year revenues are \$1,435,659 these funds are currently assigned to the Express Bus service. This represents approximately 10% of our Operating costs and relates to around 9,400 service hours.
- <u>Regional Measure 2 (RM2)</u> current year revenues are \$200,519 assigned to the JPX service and \$740,514 assigned to the Lynx and JX services. This represents approximately 7% of our Operating costs and relates to around 6,250 service hours.
- <u>Regional Measure 3 (RM3)</u> current year revenues are anticipated to be \$1,145,359 assigned to the JX, JPX, and Lynx services. This represents approximately 8% of our Operating costs and relates to around 7,500 service hours.
- <u>BART Feeder Bus</u> current year revenues are \$2,352,033 which is assigned to 'Express Bus Service'. It should be noted that this is a 25% reduction from the Total allocated by the Feeder Bus agreement after an agreement between the 4 Feeder Bus operators, BART and MTC. Most years this source would represent approximately 20% of our Operating costs and relates to around 20,000 service hours.

Additional Revenues – We also receive revenues that are a lot more flexible in how they can be used.

- <u>State Transportation Funds (STA)</u> Used for Operations, we usually receive around \$1M annually in this fund source.
- <u>Transportation Development Act Funds (TDA)</u> These are the most flexible funds that we receive and are used for both Operations and Capital projects. Annually we receive around \$3.2M, if we have a Budget surplus these are the last funds to be used, and therefore make up our reserve balance.

Service Hours

We Currently operate 92,000 hours of revenue service annually which are split as follows.

- Express Bus (J, JX, JPX) -33,000 hours Annual cost of approx. \$5.5M
- Transbay (Lynx) 16,000 hours Annual cost of approx. \$2.5M
- Local (10,11,12,15,16,19, C3, 30Z) 31,000 hours Annual cost of approx. cost \$5.2M
- Dial-A-Ride Service 12,000 hours Annual cost of approx. \$1.8M

Based on the current funding we receive and the limitations on how it can be used, we receive around \$7M to provide Express Bus service and Lynx service, our costs are around \$8M, and to further break that down we receive \$1.4M in funding directly to provide Lynx service into San Francisco, but our current costs are around \$2.5M. With the Express Bus Routes into BART (J, JX, JPX) costs and revenues are almost equal at \$5.5M.

Ridership numbers

Current Ridership compared to 2019 levels.

- Express Bus (J, JX, JPX) 50% of Pre-pandemic ridership
- Transbay (Lynx) 55% of Pre-pandemic ridership
- Local (10,11,12,15,16,19, C3, 30Z) 70%
- Dial-A-Ride Service 50% of Pe-pandemic service

As previously reported to the Board, local ridership has returned at a higher rate compared to both Express and Transbay ridership. This trend is consistent across the region. Across the entire system, we are at 55% of Pre-pandemic ridership.

Staff Recommendation: Information Only, the Board may provide direction to staff.

Staff report on MV Transportation Driver and Mechanic Union negotiations

The WCCTA Board approved the FY23-24 Operations Budget at its June meeting, the largest cost in that budget is the Operations and Maintenance contract that WCCTA has with MV Transportation for the provision of Service and Maintenance, MV employs all the Drivers, Road Supervisors, Dispatchers, Mechanics, and Managerial Operational staff.

The budget that was approved by the Board in June for FY23-24 assumed the current negotiated contract rate for the provision of service and in addition, an amount that reflected a potential wage increase for bargained employees. Both the Drivers and Mechanics Union contracts were up for renewal by July 1, the Drivers Union voted down the contract offer that MV made on July 15^{th,} and MV and the Drivers Union are planning to have a mediation session on Aug 8, and discussions with the Maintenance Union are ongoing.

Staff will plan to return to the Board with a contract amendment with MV that would reflect an increase in the current Variable (Currently \$57.55 per hour of service) and Fixed costs \$271,537 (Monthly cost) based on the final contract with the Drivers and Mechanics Union.

A representative from MV will be at the Board meeting in order to provide additional details and answer any Board questions.

Length of Service	Current Seniority				
Service	Semonty				
START	7				
1 year	4				
2 year	7				
3 year	14				
4 year	4				
5 year	5				
6 year	3				
7 year	7				
8 year	1				
9 year	2				
10 + year	16				

The table below outlines the current number of drivers and the length of service with MV.

Staff Recommendation: Discussion, Board may provide direction to staff.